Falkirk Community Trust

Subject: July – September 2021 Q2 Performance Report

Meeting: Audit and Performance Sub-Group

Date: 18th November 2021

Author: Team Leader Performance Review

1. Introduction

- 1.1 This is the 2021-22 quarter two report on our performance indicators and covers the 3-month financial period July September 2021. The report flags relevant current activity or planned action in support of achieving the Trust's strategic objectives.
- 1.2 Attached is a statement with indicator performance presented in the form of graphs with contextual commentary. Indicators are flagged at the end of each quarter using a red-amber-green traffic light system. Each flag measures performance-to-date against target.
- 1.3 This performance report is presented in a format which aims to enhance clarity and provide a concise report of quarterly indicator performance. Graph trend lines (detailed in red) reflect the recent performance trend of each indicator. Information presented numerically alongside each graph enables an 'at a glance' summary including:
 - annual target for current year;
 - year-to-date performance achieved against annual target; and,
 - year-to-date performance including variance compared to the previous year.

2. Performance Statement

2.1 The flagging status for this period is summarised below:

Green 🤡)	This PI is on or above target (at or above target)	There are 23 green-flagged indicators.
Amber 🛆		PI is slightly below target though erformance may be improving (0-10% below target)	There are 4 amber-flagged indicators.
Red 🥚	and	s PI is significantly below target d performance is not improving (10% or more below target)	There are 2 red-flagged indicators.

* Note there are 2 non-flagged indicators due to there being no activity recorded so far this year, and a further 1 indicator not flagged where no admissions target was set.

- 2.2 Performance in the second quarter was very positive with successes in several areas. The majority of indicators (75%, 21 out of 28 flagged indicators) exceeded their quarterly target and a further three indicators achieved within 3% of their quarterly targets. Out of the 28 indicators flagged at end-Q2 only 7 failed to achieve their Q2 performance target, which is encouraging.
- 2.3 The key performance highlights for Q2 2021-22 include the following (measured as percentage of quarter target achieved):
 - Participants in programmed activity at the Helix, 273.6%;
 - Health & Fitness Step Forth Walking Programme participation, 207.9%;
 - Usage of public access terminals in libraries, 198.1%;

- Visits to public libraries, 193.0%;
- Admissions to all Health & Fitness Clubs combined, 192.6%;
- Admissions to Bo'ness Recreation Centre, 181.1%
- Sports Development Participant Sessions provided, 170.6%;
- Kelpies Tour Tickets sold, 167.7%
- Admissions to the Mariner Centre, 164.8%;
- Admissions to Grangemouth Sports Complex, 146.8%
- 2.4 Performance which was lower than expected during Q2 (measured against quarterly target) include:
 - Visits to Callendar House, 69.9%;
 - Out of hours admissions to Community Schools, 84.0%
 - Active Borrowers at public libraries, 90.4%;
- 2.5 An overview of indicator flagging against target for 2021-22 Q2 is shown in Table 1 on page 3.
- 2.6 Predictions of performance at year-end made after the second quarter are clearer than at the end of Q1 but should still be treated with caution; much of the Trust's activity is seasonal or programme driven with performance varying across the year. A clearer prediction of year-end performance against target will be possible following the third quarter to the end of December.
- 2.7 Appropriate target setting is a key factor in performance analysis. Target setting was challenging in the current situation with uncertainly surrounding the easing of COVID-19 restrictions, and unknowns around customer confidence and the return of customers to Trust facilities. A review of performance from the brief period during 2020-21 when restrictions eased following the first COVID lockdown helped inform the setting of final targets for 2019-20 to ensure they remain both challenging and realistic.
- 2.8 Performance information, including the current and all previous quarterly performance reports, is available to view on the Falkirk Community Trust website as follows: <u>http://www.falkirkcommunitytrust.org/about/performance.aspx</u>.
- 2.9 A report on the period October December 2021 will be made at the next meeting of the sub group on 10th February 2022.

3. Recommendation

- 3.1 Directors are asked to note:
 - Performance recorded during the second quarter of 2021-22;
 - Plans for the forthcoming quarter.

thoster whele

Alistair Mitchell Team Leader Performance Review

Table 1: Overview of 2021-22 Q2 indicator flagging against target

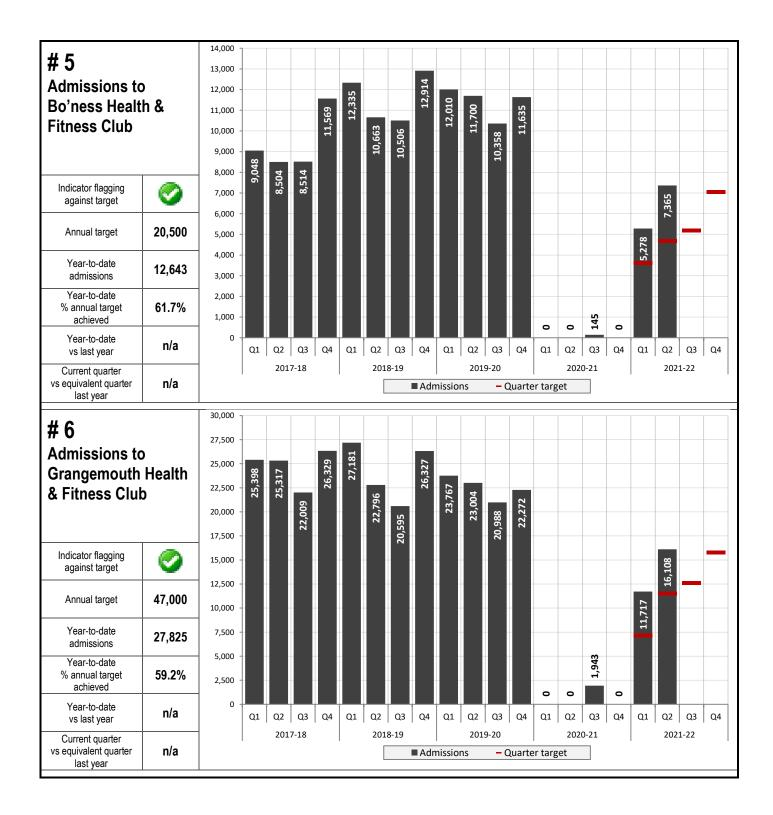
		% cumulative target	Indica	ator flaggin	g against	target
Indic	ator	achieved to date	End-Q1	End-Q2	End- Q3	Year- end
1.	Admissions to Bo'ness Recreation Centre	127.7%	\odot	0		
2.	Admissions to Grangemouth Sports Complex	140.0%	0	0		
3.	Admissions to the Mariner Centre	146.9%	0	0		
4.	Admissions to Grangemouth Stadium	104.0%	0	0		
5.	Admissions to Bo'ness Health & Fitness	152.6%	0	0		
6.	Admissions to Grangemouth Health & Fitness	149.3%	0	0		
7.	Admissions to Mariner Health & Fitness	309.1%	0	0		
8.	Admissions to Stenhousemuir Health & Fitness	209.5%	0	0		
9.	Admissions to Health & Fitness combined	192.5%	0	0		
10.	Health & Fitness Step Forth Walking Programme participation	180.7%	0	\bigcirc		
11.	Admissions to Neighbourhood Sports Centres	99.8%	\bigcirc	0		
12.	Out of hours admissions to Community Use High Schools	55.7%	٥			
13.	Visits to Muiravonside Country Park	104.2%	0	0		
14.	Sport Development participant sessions	168.8%	0	0		
15.	Active Schools distinct participants	n/a	n/a	n/a		
16.	Active Schools participant sessions provided	n/a	n/a	n/a		
17.	Active borrowers at public libraries	90.4%	0	\triangle		
18.	Issues from public libraries	98.7%	0	\triangle		
19.	Visits to public libraries	177.7%	0	0		
20.	Usage of public access terminals in libraries	154.9%	0	0		
21.	Resources added to library stock – adult	98.0%	<u> </u>	\triangle		
22.	Resources added to library stock – junior	104.0%	<u> </u>	0		
23.	Admissions to Falkirk Town Hall	n/a	0	0		
24.	Admissions to the Hippodrome	96.7%	0	\triangle		
25.	Participants in Cultural Services activities	114.5%	0	0		
26.	Visits to Callendar House	68.1%	0			
27.	Visits to Kinneil Museum	144.0%	0	0		
28.	Outdoor Activities participant sessions	232.2%	0	0		
29.	Visits to the Helix	104.3%	0	\bigcirc		
30.	Kelpies Tour tickets sold	137.5%	\triangle	\bigcirc		
31.	Participants in programmed activity at the Helix	176.9%	n/a	0		

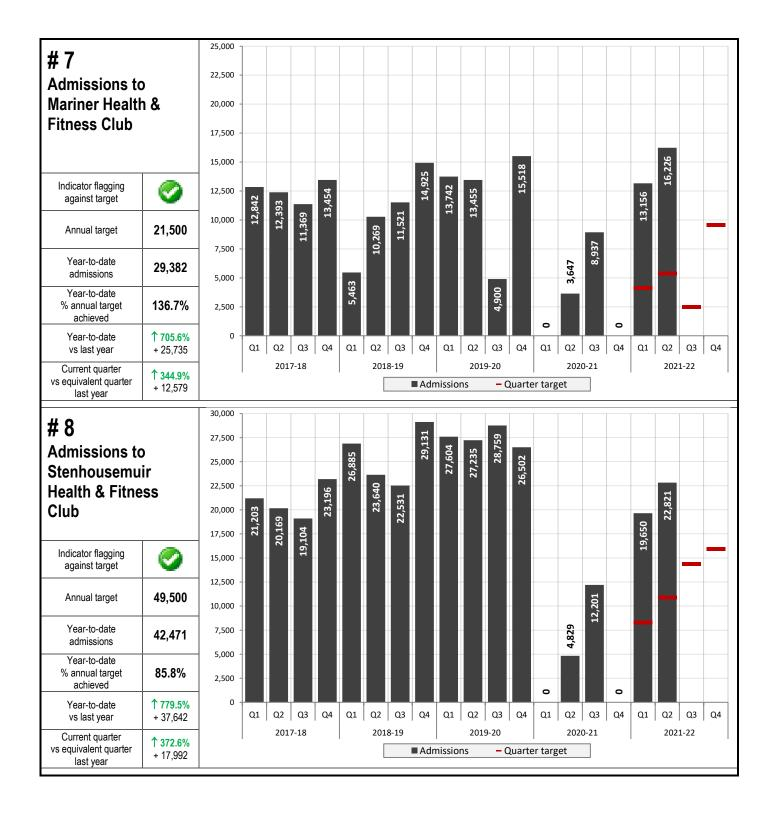
#1		37,500 -																					
		35,000 -																					
Admissions		32,500 -	33,424																				
Bo'ness Rec	reation	30,000 -	33,	31,242	1	<u>م</u>																	
Centre		27,500 -		31	29,681	29,469				27				ю									
		25,000 -					26,210		58	27,527				26,715									
	_	20,000 -					26		25,058		23,594		24,000	5									
Indicator flagging against target		17,500 -						20,169			23	20,939	5										
Annual target	43,500	15,000 - 12,500 -						3			-									•			
Year-to-date admissions	19,733	10,000 - 7,500 -															~			1 <mark>2</mark> ,419			
Year-to-date % annual target	45.4%	5,000 -															3,457		7,314				
achieved		2,500 -													0	0		0					
Year-to-date vs last year	n/a	0 -	Q1	Q2	Q3	Q4	Q1	Q2	1	Q4	Q1	Q2		Q4	Q1	Q2	Q3	Q4	Q1	Q2	Q3	Q4	
Current quarter vs equivalent quarter last year	n/a			201	.7-18			201	8-19	Adr	 nissio		9-20 <mark>–</mark> C	Quarte	 er Tar		20-21			202	21-22		
Usage performance	 Q2 ach Cumulative Cumula Cumula Current preperformance Additional 	et = 8,37 ieved = 1 e perforn tive targe tive achie ediction for e at year	2,149 nanc et = 1 eved or ye end erfor	e to (5,454 = 19, ear-er will a man(end-(4 ,733 (nd, b chiev ce inf	Q2 (4,27 ased re tar form	9 adn on i get, h ation	nissic increa nence	ons al ased e this	bove perfe	targe ormai ator i	et, equ nce t s curr	uating o en rently	g to 1 d-Q2 flage	127.7 : and ged (% of abo	cumu ve-tai EN .	ılative rget a	e targ admi	ssion	is, ar	e tha	
Reasons for variances	Early reAddition	ation of Q eturn of sp nal events clubs ha	oorts s whie	deve	lopm ere no	ot ani	ticipat	ted ha	ave b	een	hoste	ed.			as pe	erforn	ned a	bove	targe	et.			
Actions for next quarter		ment & So on encour										give c	ontin	uity o	of ser	vice.							

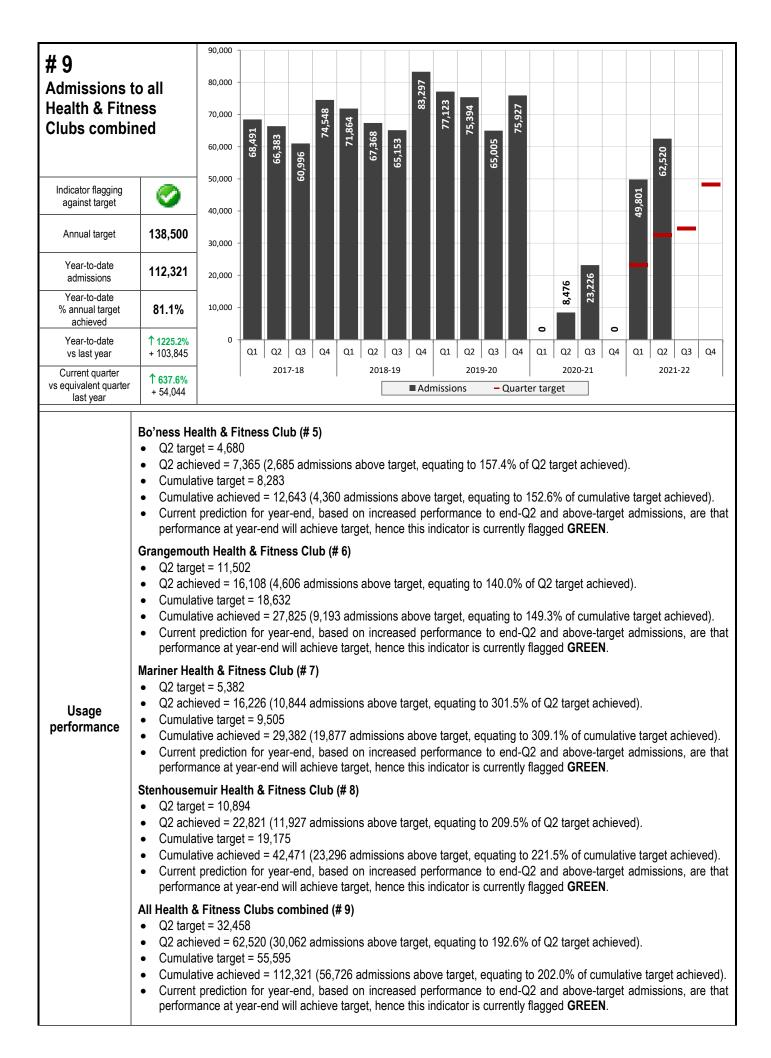
		80,000 -																				
#2		75,000 -																				
Admissions	to	70,000 -																				
Grangemout		65,000 -		ى																		
-	n opons	60,000 -		67,476			14			65,217				76								
Complex		55,000 -	29	ف	Ħ		64,114	59,573	61,637	65,			_	63,676								
		50,000 -	58,629		58,101			59,5	6		56,400		56,721									
		45,000 -		-	"	49,241					5	49,210	Ň									
Indicator flagging against target		40,000 -				49,						49,	-									_
		35,000 -		-				-			-	-		-						_		
Annual target	103,500	30,000 - 25,000 -							• ••					-						35,639		
Year-to-date admissions	51,254	20,000 -		-																		
Year-to-date % annual target achieved	49.5%	10,000 - 5,000 -		-				-						-			3,341		15,615			
Year-to-date	n/a%	0 -													•	•		•				
vs last year	+ 51,254		Q1			Q4	Q1	Q2		Q4	Q1	Q2	Q3	Q4	Q1	Q2	Q3	Q4	Q1	Q2	Q3	Q4
Current quarter vs equivalent quarter last year	n/a% + 35,639			2017	-18			201	8-19	■ Adn	nissio	2019 ns		luarte	 er targ		20-21			202	1-22	
Usage performance	 Q2 ach Cumulative Cumula Cumula Cumrent preachieve target Additional Compatible dura Swimm 	tive targe ative achie ediction fo get, hence	5,639 nanco et = 3 eved or yea e this erfor h usa 2 las ssion	e to ei 6,604 = 51,2 ar-end indica manc age las t year. = 22,4	nd-Q2 54 (1 l, bas ator is e info st yea	2 4,65 sed s cur orma ar ai	50 ad on perrently ation re lim of to	miss erforr y flag iited; tal ac	ions I manc ged (due	below e to GREI to CC ions)	v targ end-(EN .)VID-	et, eq Q2 ex	quatir xpect	ng to ation	140% is are	6 of c	cumul t peri	ative forma	targe	at ye	ar-en	nd will
Reasons for variances	of adult • Resum	rdance wi contact s ption of sp	port	such a ig eve	as 5-a nts in	i-sid acc	le foc orda	otball, nce v	bask vith g	etbal overr	ll and ning b	Rolle ody (er De guide	rby. lines								·
Actions for next quarter	are upd Celebra Continu Increas Reintro	continue f lated acco ation of the le to moni e capacity duce pool e daytime	ording e 50 [#] itor ci y in L I infla	gly. ° anniv ustom earn t table f	versar er fee o Swi fun se	ry of edba im c essio	f the o ack. lasse	officia s.	al ope	ening	of the			•		s to e	Insure	eour	opera	ating	proce	dures

# 2		80,000																		
#3	ta	75,000 · 70,000 ·																		
Admissions Mariner Cent		65,000							30		72,277									
	.10	60,000							69,530	ю	2									
		55,000								61,115			~							
		50,000		4				52,587		9		52,914	55,457							
Indicator flagging against target	0	45,000 · 40,000 · 35,000 ·	45,394	50,744			49,039	52,				52,	ы						47,642	
Annual target	107,000	30,000	•	32,511	36,632							• • • • •								
Year-to-date admissions	66,395	20,000 · 15,000 ·	•	Ξ.												Ę.		21,74 <mark>3</mark>		
Year-to-date % annual target achieved	64.8%	10,000 · 5,000 ·	• • • •	ar		16,239								0	2,990	16,901	0	2		
Year-to-date vs last year	1 2220.6% + 66,395	0 -	Q1 (Q2 Q3	Q4	Q1	Q2	Q3	Q4	Q1	Q2	Q3	Q4	Q1	Q2	Q3	Q4	Q1	Q2 C	3 Q4
Current quarter vs equivalent quarter last year	1493.4% + 44,652	-		2017-18	-		201	8-19	■ Adr	nissio		9-20 — C	luarte	er targ		0-21			2021-2	2
Usage performance	 Q2 ach Q2 ach Cumulative Cumula achieve Current preperformance Additional Compa most of Swimm Squash 	et = 28,9 ieved = 4 e perform tive targe tive achi ed). ediction f e at year	7,642 (nance to bet = 47, eved = or year -end wi erform th usaged in Q2 ssions = eennis a	to end- 245 : 66,399 : -end, b Il achie ance in e last y 2 last ye = 32,308 dmissio	Q2 5 (22 based ve tar form ear a bar red 3 (68 5 0ns =	,140 I on i get, h ation ire lim openii % of t 818 (admi increa nence nited; ng or otal a 1.7%	ssior ased this due 14 th admis	perfo indica to CC Sept sions	ove/b ormar ator is OVID cembe S) dmiss	pelow nce to s curr -19 lo er 202	targ o end rently ockdo 21.	et, e d-Q2 flagg	quati and jed G	ng to abor i REE	o 146 ve-tai N .	i.9% rget a	of cu	ssions,	are that
Reasons for variances	 Zero an With ch restricte knowled There a 	es and pro d beyond anges to ad to a m dge that t are numb delivery	I in Aug hospit haximur hey wo er of va	ust. ality gui n of 4 p uld hav icancies	idanc beople e to s s acro	e and e per stand oss va	d an e table until a arious	emph e. Pr a tabl s job	iasis e-CC le bec	on re)VID, came	espec custo avail	ting c omers able,	other s wei this	peop re pe pract	ole's : rmitte ice is	space ed ac no lo	e indo cess	oors, to so pern	admiss oft play nitted.	ions are with the
Actions for next quarter	are updSuccesContinuIncreasReintro	continue ated acco sful recru le to mon e capacit duce poo ch soft pla	ordingly itment itor cus y in Lea I inflata	/. campaig stomer f arn to S ble fun	gn to eedba wim c sessi	fill va ack. classe	cant			ent an	ıd Ind	ustry	guid	eline	s to e	nsure	eour	opera	ating pro	cedures

#4		50,000 -																		
Admissions	0	45,000 -							0											
Grangemout	า	40,000 -	42,695		733	3			43,750											
Stadium		35,000 -	4		40 733															
		30,000 -				ug.		_												
Indicator flagging against target	0	25,000 -				29,736														
Annual target	37,000	20,000 -		20,414 16	22,283			19,756		13										
Year-to-date admissions	17,808	15,000 - 10,000 -		20, 16,616			16,976	19,	-	18,513	16,149	14,152								
Year-to-date % annual target achieved	48.1%	5,000 -			_		-			-	-	Ę.	0	1,122	3,701	146	7,923	9,885		
Year-to-date vs last year	1487.4% + 16,868	0 -	Q1 C	Q2 Q3	Q4 Q:	1 Q2	Q3	Q4	Q1	Q2	Q3	Q4	Q1	Q2	Q3	Q4	Q1	Q2	Q3	Q4
Current quarter vs equivalent quarter last year	1 781.0% + 8.763			2017-18		201	8-19	I Admi	ssior	2019 ns		Quarte	r targ		0-21			202	1-22	
Usage performance	 Q2 achi Cumulative Cumula 	tive targe tive achie	,885 (62 nance t et = 17,7 eved = 7 or year	t o end-C 122 17,808 (f)2 687 adn ased on	nission: i increa	s abov ased p	ve targ	get, mar	equa	ting t	to 104 d-Q2	I.0% and	of cu abov	ımula ve-tar	tive t	-		-	
Reasons for variances	 Athletes Scottish "Scotlar Tuesda 	he streng s visits an athletics nd's Stror y & Thurs eferees to	nd event s had na ngest M sday Atl	ts have r ational w lan" ever hletics C	returned reekend nt in Sep	l above event i otembe	proje in Aug r.	cted le ust.	evel	S.		ipated	d rate).						
Actions for next quarter		into wint						I.												







Reasons for variances	 Initial two quarter targets of 2021/22 were relatively low, meaning usage has substantially out-performed target However, Q3 and Q4 have high targets of 75% and 100% of our pre-COVID income achieved, Currently performance against target is positive but achieving the year-end target will be challenging.
Actions for next quarter	 Current financial performance is positive however the next two quarters have challenging targets of 75% then 100% of last year's income. To support achievement of Q3 targets, several membership sales promotions are planned: <i>Penny for the Joining Fee</i> 1st-7th November; <i>Black Friday</i> one month's free membership on 26th, 27th & 28th November; and 12 Days of Fitness from 1st-31st December. We will implement a reduced festive fitness class timetable from Monday 13th-31st December. Classes have not yet fully recovered as expected so will plan new January timetables accordingly.

# 10 Health & Fitn Step Forth W Programme participation	alking	3,250 · 3,000 · 2,750 · 2,500 · 2,250 ·	2,904	2,454		2,882	2,513	2,437	2,586	2,655	2,739	2,138										
Indicator flagging against target	0	1,750 · 1,500 ·		2	1,928					-		2,	68						1,708			_
Annual target	3,500	1,250 · 1,000 ·											1,589						H			I
Year-to-date participation	2,445	750																737				-
Year-to-date % annual target achieved	69.9%	500 · 250 ·										-	·	0	0	0	0	2				-
Year-to-date vs last year	n/a	0 ·	Q1	Q2 Q3	Q4	Q1	Q2	Q3	Q4	Q1	Q2	Q3	Q4	Q1	Q2	Q3	Q4	Q1	Q2	Q3	Q4]
Current quarter vs equivalent quarter last year	n/a			2017-18			201	.8-19	Part	icipar		9-20 <mark>-</mark> Q	uarter	ly tar		0-21			202	21-22		
Usage performance	 Q2 achi Cumulative Cumula Cumula Cumula Current preperformance 	et = 822 eved = 1 e perform tive targe tive achie ediction f e at year	nance et = 1, eved = or yea -end v	e to end 353 = 2,445 ar-end, vill exce	- Q2 (1,092 based ed tar	2 parti 1 on get, h	cipati increa ence	ons a ased	ibove perfo	e targ orma	et, ec	luatin o en	ig to <i>′</i> d-Q2	180.7 and	′% of abov	cumi ve-tai	ulativ	e tar	-		-	at
	 Additional Full pro 	usage p gramme						menc	emer	nt of t	he Q	2 per	iod.									
Reasons for variances	 Increase 	nance is g es mainly ed levels	/ due 1	to the fu	ll walk	king p	rogra	mme	now	avail	able	for th	e dur						Trus	t Fac	eboo	k
Actions for next quarter	Q3 peri) program od is trad orth Walki	litional	lly when	the p	rogra	mme	is mo	ore de	epen	dent o	on we	eathei	, with	n safe	ety al				-		

# 11 Admissions Neighbourho Sports Centr	od	40,000 · 37,500 · 35,000 · 32,500 · 27,500 · 25,000 ·	32,498	30,862	37,052	36,948	28,387				27,363												
Indicator flagging against target	0	22,500 · 20,000 · 17,500 ·						20,356	21,436	20,624	~	21,186											-
Annual target	40,000	15,000						20,3	21	20,		21	16,941	15,338									
Year-to-date admissions	20,433	10,000 7,500		-					-					15,					Q	11,39 <mark>3</mark>			
Year-to-date % annual target achieved	51.1%	5,000 · 2,500 ·													0	0	4,755	1,869	9,040	1			_
Year-to-date vs last year	n/a	0 ·	Q1	Q2	Q3	Q4	Q1	Q2	Q3	Q4	Q1	Q2	Q3	Q4	Q1	Q2	Q3	Q4	Q1	Q2	Q3	Q4	
Current quarter vs equivalent quarter last year	n/a			201	7-18			201	8-19	Adn	nissior		.9-20 <mark>–</mark> Qi	uarter	ly Tar		20-21			202	21-22		
Usage performance	 Q2 achi Cumulative Cumula Cumula Current preperformance Individual control Comparison 	et = 9,53 eved = 1 e perform tive targe tive achie ediction e at year	1,393 nanc et = 2 eved for y end ear-end	e to e 0,479 = 20, ear-e will a nd pe age la	end-C) 433 (end, I chiev erforr	Q2 (46 a base ve tar nanc	dmiss d on get, h :e (ve	sions incre nence ersus	belov eased this Q2 la	v tar d pe indic	get, e erform ator i ear):	equati nance s curr	ng to to rently	99.8 end-(flagg	¦% of Q2 a ged (cumi nd c BREE	ulativo on-tar <u>i</u> S N .	e tarç get la	jet ac admis	sion	s, are		
Reasons for variances		turn of sp m openin							into	dry v	/enue	s as I	unab	le to a	acces	SS CO	mmui	nity a	cces	s sch	ools.		
Actions for next quarter		ment and le capital											nere	possi	ble.								

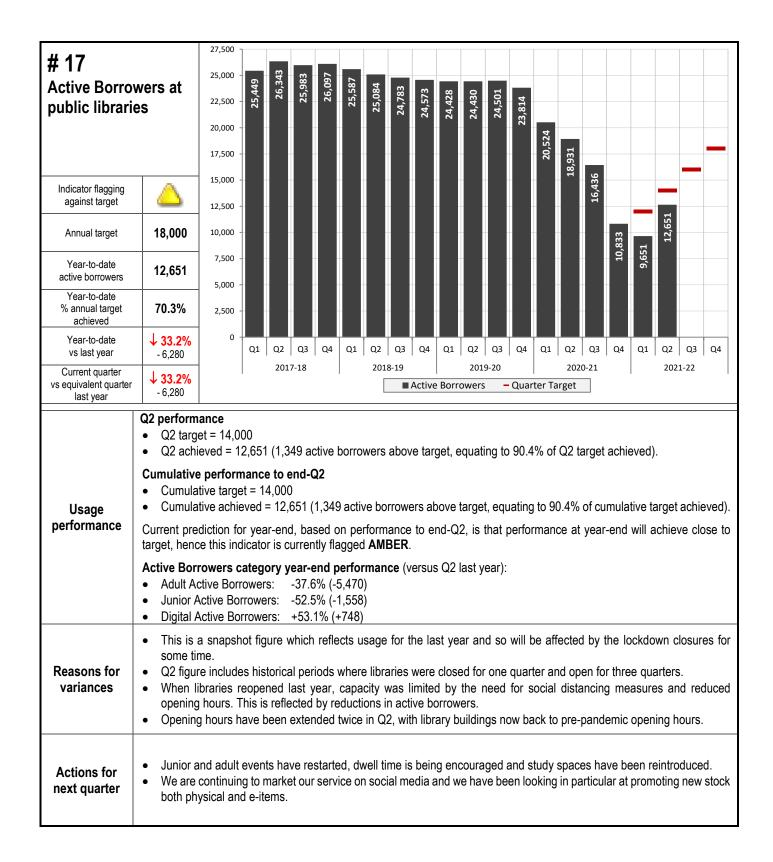
		80,000 -	1																			
# 12 Out of hours		70,000 -																				
admissions t Community I	-	60,000 -								68,173												
Schools		50,000 -	56,490		56,289	56,354	53,326			-	51,300		03									
Indicator flagging against target		40,000 -					ίΩ.		46,996		51,		50,103	42,336								
Annual target	83,000	30,000 -		36,110	-		-	868			aa aa	80		42								
Year-to-date admissions	15,601	20,000 -						29,398				28,068										
Year-to-date % annual target achieved	18.8%	10,000 -			-										0	0	401	252	4,989	10,612		
Year-to-date vs last year	n/a	0 -	Q1	Q2	1	Q4	Q1	Q2		Q4	Q1	Q2	Q3	Q4	Q1	Q2	Q3	Q4	Q1	Q2	Q3	Q4
Current quarter vs equivalent quarter last year	n/a			201	7-18			201	.8-19	Adn	hissior		.9-20 <mark>–</mark> Qu	uarter	ly Tar		0-21			202	21-22	
Usage performance	 Q2 achi Cumulative Cumula Cumula Current pre year-end wi Individual s Compari 	et = 12,6 ieved = 1 e perform tive targe tive achie diction fo ill fall sho	0,612 nanc et = 2 eved or yea rt of t ear-e	e to e 8,021 = 15, ar-enc arget age la	end-C 601 (d, bas t, hen erfor	Q2 (12,4 sed c nce th man ear a	20 ac on pe his inc ce (ve	lmiss rform dicato ersus	ions I iance or is c Q2 Ia	belov to e urrer ast ye	v targ nd-Q ntly fla ear):	jet, ed 2 and agged	quatir d belo d REI	ng to ow-ta) .	55.7° rget a	% of (admis	cumu	lative s, are	e targ e that	perf	ormai	nce at
Reasons for variances	 Continu for hire. Over 10 Recruite 	ied mitiga	ations ase c going	in pla of cus to h	ace a tome	icros:	we tr	ry to r	naxim	nise t	he ar	eas tl	hat w	e hav	ve ava	ailable	e des	pite c	ontir	ued	restric	ctions.
Actions for next quarter	 next quantum Recent the exist 	d increas arter. recruitme ting prog ng, aware	ent di ramn	ive s ne.	hould	d be o	comp	leted	with	new	staff	traine		Ū	·			Ū				

# 13		70,000 -																				
Visits to Muiravonsid	•	60,000 -														60,766				58,877		
Country Parl	ſ	50,000 -														9			48,485	58,		
Indicator flagging against target	0	40,000 -	44,959	45,838	38		44,695	38,249		42,845	41,815				37,128	-	:86		48,			
Annual target	150,000	30,000 -			36,038	27,281		38	28,418				33,281		37,	-	36,386	34,036				
Year-to-date visits	107,362	20,000 -				27,			28			22,443		22,234		-						
Year-to-date % annual target achieved	71.6%	10,000 -																				
Year-to-date vs last year	1 9.7% + 9,468	0 -	Q1	Q2	Q3	Q4	Q1	Q2	Q3	Q4	Q1	Q2	Q3	Q4	Q1	Q2	Q3	Q4	Q1	Q2	Q3	Q4
Current quarter vs equivalent quarter last year	↓ 3.1% - 1,889			201	L7-18			201	8-19	■ V	isits	201	.9-20 – Qu	arter	Farge [.]		0-21			20	21-22	
	Q2 achi Cumulative	et = 63,0 eved = 5	8,87 nanc	e to	end-(pelow	targe	et, eq	uatin	g to §	93.5%	6 of C)2 tar	get a	chiev	ved).					
Usage performance		tive achie diction fo	eved r yea	= 10 ar-enc	7,362 d, bas	sed o	n incr	ease	d/ pe	form	ance	to er	nd-Q2	2 and				-				mance
		usage po counters of July a	faile	ed fro	m 6 th	July			gust,	hend	ce est	timate	es ba	sed c	on las	st yea	ar visi	ts ha	ive b	een	used	for the
Reasons for variances	 Small re when C 	mained b eduction i OVID res say with	n Se strict	eptem ions r	iber fi emai	igure ned,	(12,2 with 1	206 in the Ti	1202 [.] rusťs	1-22; park	14,0 s see	95 la: eing a	st yea additio	onal v	/isito	rs co	mpar					
Actions for next quarter	ConsideContinu	the vehic er animal e with Av to vacane	stoc vian	k and Flu pr	l pose recau	sible tions	repla until	ceme furthe	nts o	f dec				tion p	provis	sion						

# 14		40,000																			
Sports Devel	opment	35,000	37,737							36,407	36,497		6								
participant so provided	essions	30,000	m	m	35,027	32,302	31,339		31,997	36,	36,		35,489	34,684							
		25,000		29,313			31		m												-
Indicator flagging against target	0	20,000						21,032				21,457								21,964	
Annual target	76,500	15,000	-					21				2							18,261		
Year-to-date participant sessions	40,225	10,000															10,901				
Year-to-date % annual target achieved	52.6%	5,000	-												0	448	10	0			
Year-to-date vs last year	1 8878.8% + 39,777	0 ·	Q1	Q2	Q3	Q4	Q1	Q2	Q3	Q4	Q1	Q2	Q3	Q4	Q1	Q2	Q3	Q4	Q1	Q2 Q3	Q4
Current quarter vs equivalent quarter last year	1 4802.7% + 21,516			201	7-18			201	l8-19 ■ P	Partici	 pant S	201 Sessio	9-20 ns	– Qu	 arter ⁻		20-21			2021-22	
Usage performance	 Q2 achi Cumulative Cumula 	tive targe tive achi d). diction fo e at year sports ye s +1, ns with us	1,516 nanc et = 2 eved r yea end ear-ei 824 9 sage	e to e 3,823 = 40 r-end will e md pe % (+4 last y	end-(3),225 , bas xcee erfor 07.2	Q2 (16, ed or d, he manc) are lin	402 p n incre nce ti :e (ve nited;	ease his in ersus	ipant d perf dicate Q2 la to C0	sess forma or is o ast ye DVID	sions ince f curre ear): -19 lo	abov to enc ntly fl	re tar d-Q2 agge wn a	rget, and ed GF	equa above REEN estrict	ting t e-targ	to 16 get pa all sp	8.8% rticip	of cu ant se	umulative essions, a ammes w	are that
Reasons for variances	 The pro- The ad try the program Prior to a wealt 	ogramme ditional fi sessions mme thro lockdow h of cust	cont undin at th ugh (n the omer	inues g sec e sta Q2. e Spo s to e	s to b cured rt of f rts D engaç	enefi d as p the ne evelo ge up	t from art o ew so pmei on re	n a st f the chool nt pro oper	ronge Get li year. ogram	er tha nto S With	n ant umm a sig vas p	ticipat ler pro gnifica perfori	ed re ograr ant n ming	eturn mme iumb very	rate allow er of stror	to spo ved a these ngly.	orts s large new This e	essio e num custo ensur	ns. Iber o omers ed th	of particip s retained at the tea	d in the am had
Actions for next quarter	 progran Trainin Recruit Securir custom Work is 	rce mana mme, rec g and rec ment of a ng less-re lers to an s being u c custome	ruitin cruitm a swir estric rive a nderf	g new nent co- ted a nd le taken	v sta of 12 ordir cces ave to m	ff and new s nator s to o venue nanag	l train swim to ass comn es 'be ge the	iing e teac sist w nunity ach e wai	existin hers t vith cu y accorready ting list	ig sta to inc ustom ess s ' will st for	ff to rease ner co schoo beco the l	upskil e in p ommu ol poc me le earn	ll the artici inica ols m ess vi to sv	m wi patio tions iust t iable vim p	II con on nur and be a as th progra	tinue nbers sales priorit e wea	to be s. ty. Th ather	prior ne cu deter	ities. rrent riorate	requirem	ient for

		1																				
# 15		9,000																				
Active Schoo	ols	8,000																				
number of di	stinct	7,000							7,848	_			7,880									
participants					6,905	7,053				7,065				8								
		6,000	87		6,		6,325				6,389			6,670								
Indiactor flogging		5,000	5,987										-									_
Indicator flagging against target	n/a	4,000											-									
Annual target	8,020	3,000					-															
Year-to-date participants	0	2,000				_	-															
Year-to-date % annual target achieved	n/a	1,000					-								0	0	0	0	0	0		
Year-to-date vs last year	n/a	0	Q1	Q2	Q3	Q4	Q1	Q2	Q3	Q4	Q1	Q2	Q3	Q4	Q1	Q2	Q3	Q4	Q1	Q2	Q3	Q4
Current quarter vs equivalent quarter last year	n/a	_		201	7-18			201	.8-19 I C	istinc	t Part	2019 icipant		- Qua	rter Ta	2020 arget)-21			202	1-22	
# 16		140,000]																			
# 10 Active Schoo		130,000	-						त्त्				ი									
participant s		120,000			31				129,151				129,179									
provided	63310113	110,000	1		121,931				ਜ	မူ			ਜ									
provided		100,000								108,846												
		80,000				91,879																
Indicator flagging	n/a	70,000				91					78,628											
against target		60,000					71,051				78,		-	71,085								
Annual target	87,300	50,000	60,543				7		_					7								_
Year-to-date participant sessions	0	40,000																				
Year-to-date % annual target achieved	n/a	20,000	•								11 III III III III III III III III III				0	0	0	0	0	0		
Year-to-date vs last year	n/a	0	Q1	Q2		Q4	Q1	Q2		Q4	Q1	Q2	Q3	Q4	Q1	Q2	Q3	Q4	Q1	Q2	Q3	Q4
Current quarter vs equivalent quarter				201	17-18			203	18-19			201	9-20				0-21			202	21-22	
last year	n/a								■ P	articip	oant S	essior	is –	- Qua	rter Ta	arget						
	 No perf with sp With Q perform Term 2 coming 	•	nd. over ar to c he sc	the late r hool	scho emai holid	ol su ins in lay pe	mme a pos eriod,	r hol sitive as s	iich co idays posif such t	there ion fc	the s e is i ollowi cus c	schoo no im ng the on the	l sum pact stro	on t ong p n is d	holida hese erforr on pla	ay pe perf manci annin	orma e del g an	ance ivere d pre	indica d in C parat	ators 21. ion ti	. As me fo	such, or the
last year	 No perf with sp With Q perform Term 2 coming The teat 	ortscotla 2 falling nance yea covers t year. am suppo	nd. over ar to c he sc ort the	the late r hool	scho emai holid very	ol sui ins in lay pe of th	mme a pos eriod,	r hol sitive as s	iich co idays posif such t	there ion fc	the s e is i ollowi cus c	schoo no im ng the on the	l sum pact stro	on t ong p n is d	holida hese erforr on pla	ay pe perf manci annin	orma e del g an	ance ivere d pre	indica d in C parat	ators 21. ion ti	. As me fo	such, or the
	 No perf with sp With Q perform Term 2 coming The tea across 2,900 in 3,500 r reflection 	ortscotla 2 falling hance yea covers t year. am support the 7 wea ndividuals neals issue on of the	nd. over ar to c he sc ort the eks of s parti ued to progra	the late r hool the l icipat	scho emai holid very holida ed in ing p e car	ol sur ins in lay pe of the ay. the s eople be d	mme a pos eriod, e Tru sumn s. Wh	r hol sitive as s ist ho ner pi ile th nstra	idays posit such t bliday rogra	there ion fo he fo prog mme e and y the	the s e is p pllowi cus c ramr this y l scal impa	schoo no im ng the on the ne du /ear, e of t ct it h	I sum pact stro tear ring provi he pr ad or	on to ong po n is d Q2. I ding rogra	holida hese erforr on pla Delive 12,00 mme youn	ay pe perfi manciannin ering 00 hoi was g pec	orma e del g an the l urs o sign ople.	ance ivere d pre Multi- f part ifican	indica d in Q parat skills ticipa t on i	ators 21. ion ti holio nt ac	. As me fo day c tivitie	such, or the amps s and
Usage	 No perf with sp With Q perform Term 2 coming The tea across 2,900 in 3,500 r reflection 99 88 	ortscotla 2 falling hance yea covers t year. am support the 7 wea hdividuals neals issue on of the 1 5% of par 9% of par	nd. over ar to c he sc ort the eks of s parti ued to progra rents/o ticipa	the late r hool the l icipat o you amm carer nts s	scho emai holid very holida ed in ing p e car s fee aid th	ol sur ins in lay pe of the ay. the s eople to be d adback	mme a pos eriod, e Tru sumn s. Wh lemo k that ade	r hol sitive as s ist ho ner pr ile th nstra they new f	iich co iidays posil such t pliday rogra e size ted by felt t friend	there ion fc he fo prog mme e and / the he ac s.	the s e is i cus c ramr this y l scal impa	schoo no im ng the on the ne du year, e of t ct it has s rec	I sum pact strc tear ring provi he p ad or onne	on t ong p n is c Q2. I ding rogra n our cted	holida hese erforr on pla Delive 12,00 mme youn their	perfinance nancia annin ering 00 hoi was g peo child	orma e del g an the l urs o sign ople.	ance ivere d pre Multi- f part ifican	indica d in Q parat skills ticipa t on i	ators 21. ion ti holio nt ac	. As me fo day c tivitie	such, or the amps s and
Usage	 No perf with sp With Q perform Term 2 coming The tea across 2,900 in 3,500 r reflection 99 88 	ortscotla 2 falling hance yea covers t year. am support the 7 wea holividuals neals issis on of the p 5% of par	nd. over ar to c he sc ort the eks of s parti ued to progra rents/o ticipa	the late r hool the l icipat o you amm carer nts s	scho emai holid very holida ed in ing p e car s fee aid th	ol sur ins in lay pe of the ay. the s eople to be d adback	mme a pos eriod, e Tru sumn s. Wh lemo k that ade	r hol sitive as s ist ho ner pr ile th nstra they new f	iich co iidays posil such t pliday rogra e size ted by felt t friend	there ion fc he fo prog mme e and / the he ac s.	the s e is i cus c ramr this y l scal impa	schoo no im ng the on the ne du year, e of t ct it has s rec	I sum pact strc tear ring provi he p ad or onne	on t ong p n is c Q2. I ding rogra n our cted	holida hese erforr on pla Delive 12,00 mme youn their	perfinance nancia annin ering 00 hoi was g peo child	orma e del g an the l urs o sign ople.	ance ivere d pre Multi- f part ifican	indica d in Q parat skills ticipa t on i	ators 21. ion ti holio nt ac	. As me fo day c tivitie	such, or the amps s and

	 Q2 target = 0 Q2 achieved = N/A Cumulative target = N/A Cumulative achieved = N/A Current prediction for year-end, based on expected performance for Q3 and Q4, are that performance at year-end will achieve target, hence this indicator is currently flagged GREEN. Participant Sessions (PI #16) Q2 target = 0 Q2 achieved = N/A. Cumulative target = N/A Cumulative target = N/A Cumulative target = N/A.
Reasons for variances	 While national and tiered restrictions moved to 'beyond 0' mid-August, specific restrictions relating to schools have been continued. Locally this meant no widespread return to extra-curricular sport and physical activity in schools in the first term of the school year (Q2). In line with the national reporting for Active Schools, both indicators align specifically to the core extra-curriculum programme only. With all extra-curricular sport and physical activity prohibited during this period no activity has taken place. While the lockdown has restricted the core programme this has continued to be a particularly busy year for Active Schools. Staff were heavily involved in the delivery of an expanded summer activities programme delivered in partnership with Falkirk Council, under the national 'Get into Summer' initiative. Get Into Summer saw the design and delivery of an expanded summer activities programme with free activities offered across the seven weeks of the summer holiday period. Staff continued to adopt a more direct role in supporting our schools during this period, attending schools to support PE, outdoor physical activity and to deliver numerous leadership and team building activities for young people.
Actions for next quarter	 Looking ahead to Q3 and Q4 it is anticipated that this will very much be a transition and recovery year. In the short term it is anticipated that most schools will remain cautious around the reintroduction of extra-curricular activity. Our primary focus in the short term will be to support and develop the workforce. Active Schools relies on a network of volunteers and input from a number of clubs to be a success. We know that lockdown will have had a significant impact on the availability and confidence of both. A range of support mechanisms will be made available to volunteers and clubs to build confidence for a safe return to sport. While a small number of events and competitions are scheduled during Q3 and Q4, these rely on Falkirk Council adopting national restrictions. To date the level of risk and infection rates locally has resulted in retaining more stringent restrictions. Should this be continue to be the case, focus will continue be on school-based activity.

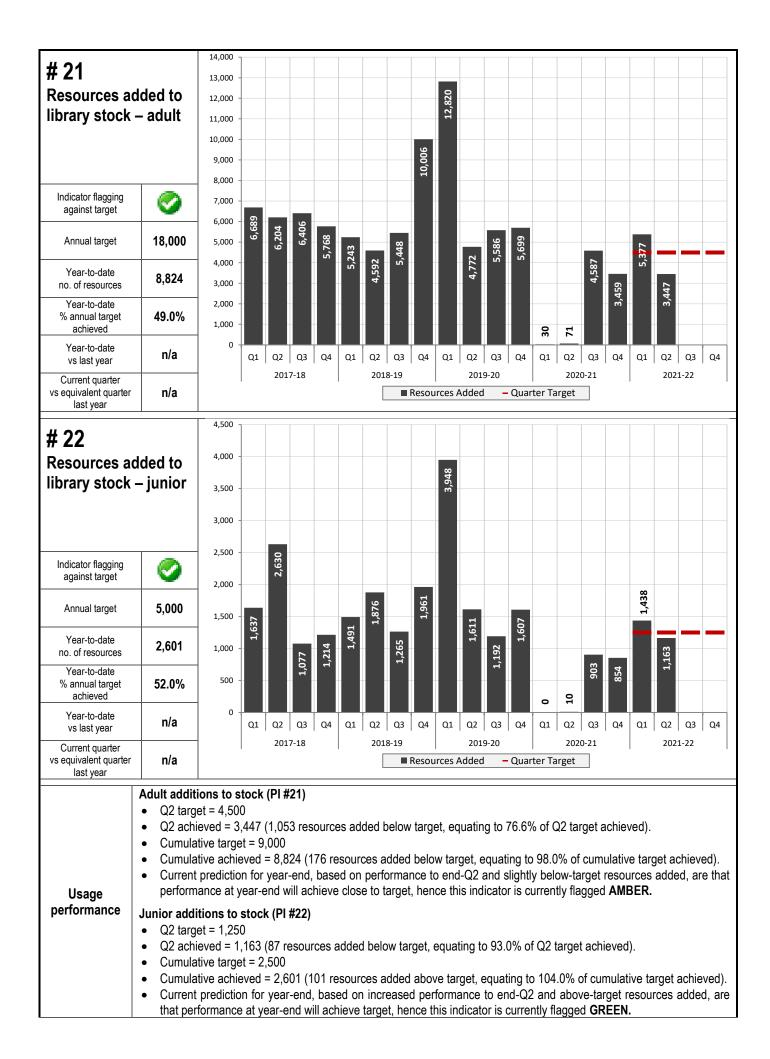


# 18		200,000																	
# IO Issues from	oublic	175,000	87 1 275	134,323		5			771	36									
libraries		150,000	182,287 194	¹⁵ 173,782	170,331 169,458	181,521	5,318 172.869	170,457	186,771	184,636	7								_
				ξŧ	17(169		165,318 172.80	17			158,842								
		125,000																	
Indicator flagging against target	\triangle	100,000									-						115,684		
Annual target	480,000	75,000			an 12									89,283		81,628			
Year-to-date issues	197,312	50,000			a							19,945	52,029		46,165	Ĩ			
Year-to-date % annual target achieved	41.1%	25,000										19,	5		46,1				
Year-to-date vs last year	174.1% + 125,338	0	1 '	2 Q3	Q4 Q1	Q2 2018	Q3 Q4	Q1	Q2	Q3 9-20	Q4	Q1	Q2 2020	Q3	Q4	Q1	Q2		Q4
Current quarter vs equivalent quarter last year	122.3% + 63,655		1 -		I			ssues		– Qua	rter T	arget]	I		2021		I
Usage performance	 Q2 ach Cumulative Cumula 	tive targe tive achie diction fo ill achieve library at ridge mouth .ibrary wbank nan	15,684 (hance to t = 200, eved = 1 r year-er + 1671.8 +878.3 + 1903.0 +684.99 +1255.8 +480.29 +894.49 +2620.8 +667.29	o end-Q2 000 97,312 (nd, base o target,	2 2,688 is d on pe hence tl us Q2 la 98) 73) 17) 34) 99) 0) 89) 235)	sues be rformai his indie	elow tar nce to e cator is	get, eo nd-Q2	quatin 2 and	ig to 9 slight)8.7% belov	o of c w-tar	umula	ative 1	targe				ce at
Reasons for variances	 Opening Full ope The usi and inc The Su Custom outstan Librarie the item as the V media t To enco availabl previou 	g hours e ening hou ual reques reased iss mmer Rea iers with o ding items s have be ns. They h Women's o highligh purage m le in certa sly stock i's series	xtended rs resum st syster sues. ading Ch putstand s. en enco have bee Prize fo t what is ore peo ain cate online. N	from 2 ^{nc} ned from n for iter nallenge ling item uraged t en provic or Fiction s availab ple to us gories s We have	20th Se ns has b for child s were o o maxim led with and Bl le and e se our e uch as also trid	ptembe been sv Iren rar contact sugges body S ncoura -resour scienc ed to e	er. vitched n from J ed via e play spa stions for cotland ge issue rces, an e fictior ncourag	ce to s r disp We h es. d ther and	on whi the en orde showo lays th nave t efore have	ich ha end of er to r case n hat hig hen s increa intro	Augu Augu emino ew st ghligh hareo ase is duceo	orove ust. d the tock a nt nat d pho ssues d gra	ed stoo m tha and er tional otogra s, we aphic	it we ncour and i phs o have nove	were rage on ntern of the expansion	oper custor ation e disp andeo form	n and mers t al eve lays o d the s at we	to re o bor ents s on so selec e did	eturn rrow such ocial ction not

Actions for next quarter	 From 4th October loan periods reverted from 6 weeks to the usual 4, and heavily requested items from 6 to 2 weeks. This should have a positive impact on issues in the next quarter Book Week Scotland, a national celebration of books and reading, takes place in November and should act as a reminder to customers that we are fully open and to come in and borrow. Social media campaigns and eye-catching library displays around themes such as Hallowe'en, and the festive period will continue to highlight our stock and new releases whose publication may have been delayed due to the pandemic. We have also submitted a PLIF (Public Library and Information Fund) joint bid with 29 other Scottish library services to run a national marketing campaign to reconnect with customers who have not returned and borrowed from us since we reopened. We will hear if we have been successful at the end of October.
-----------------------------	--

# 19		160,000																		
Visits to pub libraries	lic	140,000	144,114	/ 17/1		612 18			140,719											
		120,000	11	141, 128,515	116,623	13/,612 135,418	121,703	121,840	140	125,691	123,207									
		100,000			116		Ч Ч	н Н				104,647						26		
Indicator flagging against target	0	80,000			-							10						96,497		
Annual target	250,000	60,000	•														63,389			
Year-to-date visits	159.886	40,000											06	16,714	39,766		ë			
Year-to-date % annual target achieved	64.0/%	20,000	•		-								12,490	16,	39,	19,419				
Year-to-date vs last year	1447.5% + 130,682	0	1 '	2 Q3	Q4 0	21 Q2	Q3	Q4	Q1	Q2 2019	Q3	Q4	Q1	Q2 2020	Q3	Q4	Q1	Q2 202:	Q3	Q4
Current quarter vs equivalent quarter last year	1 447.3% + 79,738		1 2	.017 10	I	[■ Vis	its		– Quai	rter Ta	arget	2020				202.		I
Usage performance	 Q2 achi Cumulative Cumula 	tive targe tive achie diction foi will exce brary at ridge mouth .ibrary vbank nan	6,497 (4 nance to t = 90,00 eved = 1 r year-er ed short	b end-Q 00 59,886 nd, base of targe d (versu 3% (+4,4,4) 0% (+2,7) 3% (+5,4) 1% (+6,4) 3% (+4,7) +69) 0% (+8,4) 0% (+46) 0% (+47) 0% (+47	2 (69,886 ed on ir et, henc us Q2 la 416) 706) 552) 355) 702) 587) 587) 5,720) 2)	6, visits acrease ce this i	above d perf ndicat	e targ orma	et, eo nce t	quatir o enc	ng to 1 d-Q2 a	177.7 and a	7% of above	[:] cum e-targ	ulativ	e tar	-			ance
Reasons for variances	key role and end Regular end of A From 10	ional Sur in encou couraging children' August. S 5th Augus	raging fa reading s events essions t librarie	amilies , this ai s such a have a <u>s restar</u>	back in med to as Book reduce ted hirii	to librai inspire dug an d capao ng out o	voung young d craf city at of thre	his ye g peo t ses the n <u>e of t</u>	ear's ple to sions nome he fo	them care were nt to ur co	e was e for th e intro accor mmur	s Wild he na oduce mmoo nity ro	d Wo atural ed gra date coms	rld He worle adual socia s, with	eroes d, tyii ly at l dista n redu	i. In a ng in sever ancin uced	additio with ral lib ig.	on to COP2 orarie:	rewa 26. s fron	rding
Actions for next quarter	 From 18 Writing workshot Book W for the V will also Librarie 	ctober lib 3 th Octobe Rammy ops are fu veek Scot Vriting Ra be at lea s have ap ng sessio	er some Worksh Illy funde land: we ammy, o ist one c oplied to	in-perse ops: He ed throu e have r ur short other eve o the Sc	on book elen M igh Live eceived story d ent. ottish (c group acKinvo e Literat I £750 competi Governi	s will I en wil ture. fundin tion. T ment I	be sta I hos g tow his e Public	arting at two vards vent c Libr	back b writ even will b rary C	k. ting v nts wh ne hos Covid	vorks iich w ited b Reco	shops vill be by loc	s on e useo al au	7 th a d to h thor,	nd 1 lost a Hele	in aw n Ma	vards cKinv	cerer ven. T	nony There

# 20		24,000 -																				
# 20 Usage of pul	olic	22,000 -	2																			
access termi		20,000 -	21,717	21,261			96	94														
public librari	es	18,000 -			18,944	18,612	19,896	19,694	18,427	17,934	18,140	04										
		16,000 -				1			18	17,9	18,	17,704	58									
Indicator flagging against target	0	12,000		10 M			n m			10 pm		10 M	15,458									
Annual target	10,500	10,000 - 8,000 -												11,338								
Year-to-date visits	5,420	6,000 -																				
Year-to-date % annual target achieved	51.6%	4,000 - 2,000 -									-				0	0	1,664	65	1,459	3, <mark>9</mark> 61		
Year-to-date vs last year	n/a% + 5,420	0 -	Q1	Q2	Q3	Q4	Q1	Q2	Q3	Q4	Q1	Q2	Q3	Q4	Q1	Q2	Q3	Q4	Q1	Q2	Q3	Q4
Current quarter vs equivalent quarter last year		-		201	7-18	•		201	.8-19		sage	201	9-20 – Qu	iarter	 Targe		20-21			202	21-22	
Usage performance		ative targe ative achie ediction fo I will achie library at pridge s emouth wbank	et = 3 eved r yea eve ta n/a% n/a% n/a% n/a% n/a% n/a%	,500 = 5,4 r-end arget,	20 (1 , bas hend (ver: 42) 27) 75)) 83) 35) 38) 02)	l,920 ed or ce thi	n incr s ind	ease icato	d perf r is cu	forma	ance	to end	d-Q2	and				-		,		nance
Reasons for variances	 As soci Howeve The onl Usage 	ial distanc er due to line booki in Q2 has le reintroc	cing ongo ng sy incre	meas ing vo /stem eased	ures entila has d prol	ition i rema bably	ssue ained in lir	s they in pla ie wit	y are ace a h the	still a nd ap incre	it a re opear ease i	educe s to b n our	d cap e po ope	pacity pular ning l	y. • with hours	custo s.	omer	6.			publio	c use.
Actions for next quarter	change allocate • Tables	th Octobe d as a re ed hour. T and chair er than us	sult his m s hav	of fee nay in /e be	edbac npact en re	ck fro t on o introc	m cu ur fig duceo	stom ures d into	in Q3 our b	/ho w and ouildir	vere s Q4, a ngs s	strugo as it co o cus	gling ould i tome	to fill reduc ers ma	l in fo ce the ay sta	orms e num art to	and j ber c bring	ob aj of indi	oplica vidua	ations al dail	s with y ses	in the sions.



Reasons for variances	 Library staff have caught up with the backlog of junior items ordered during Q1; hence performance is much closer to the cumulative target than at end-Q1. During Q2 a book buy of adult stock was undertaken to identify and source further items published during lockdown. A stock refresh of e-resources has also been undertaken, with certain categories of eBook and audio being expanded or introduced. Other stock areas such as audio books and DVDs have also been refreshed through new orders in quarter two.
Actions for next quarter	 Library staff are monitoring for issues in the supply chain, particularly of children's items that we have on order, many of which are published outside the UK. This could impact on this target in Qs 3 and 4. As the back log of adult items ordered in quarter two are added to stock this should help us get closer to our Adult targets in Q3.

		27,500 -																			
# 23		25,000 -																			
Admissions		22,500 -						24,957				24,712									
Falkirk Town	Hall							24				24,									
		20,000 -		_																	
		17,500 -	18,915	19,211																	
Indicator flagging		15,000 -	۲ ۹	Fi Fi		36				16,937						16,200					
against target		12,500 -				16,036			စ	н Г						16,					
Annual target	20,200	10,000 -			12,297				13,379				11,123				Q				
Year-to-date admissions	4,695	7,500 -		6,265			7,297						11		9,000		9,750	3,012			
Year-to-date % annual target achieved	23.2%	2,500 -		6,2		-				-	5,377			0			-	Ϋ́	1,683		
Year-to-date vs last year	↓ 47.8% - 4,305	0 -	Q1	Q2 Q3	Q4	Q1	Q2	Q3	Q4	Q1	Q2	Q3	Q4	Q1	Q2	Q3	Q4	Q1	Q2	Q3	Q4
Current quarter vs equivalent quarter last year	04.20/			2017-18	-		2018		Adn	nissio	2019 ns		uarte	r Targ		0-21	-		202	1-22	
Usage performance	Cumulative Cumula Current pre hence this i Additional At the ti was not In Augu	ieved = 1 e perforn tive targe tive achie diction fo ndicator i	nance et = 0 eved = or year s curr erforn get se red un Scottis	e to end - = 4,695 (r-end, ba ently flag nance ir etting for til at leas sh Gove	Q2 4,695 ased o gged o form 2021 st the rnme	admi on pe GREE ation /22, 0 start	ission rform EN. COVIE of Q3 VID-1	s abo ance) res [.] 19 gu	ove ta to e trictic	nd-Q ons w nes e	2, are ere si ased	uch t	hat th	ie rec	openi	ng of	f thea	tres a	acros	s Sco	otland
Reasons for variances	 A 'test' this has regular Family A numb Theatre time sin With fur for your 	theatre p s informe lets (the (reschedu er of our a e (previou nce lockdo nding fror ng people hase two	erforn d a nu Found lied fr arts de sly F sly F own in m Crea e living	nance (a umber o d Churc om 2020 evelopm /T had b March 2 ative Sc g in pove	a local f hires h and)). ent pro been t 2020. otlanc erty. F	danc s thro NHS ogran aking I Eme Phase	e sch ougho Bloo nmes place one	nool) ut Q2 d Dc have e onl cy Yc of the	went 2 as onatic e resta ine) a puth <i>A</i>	t ahea COV ons) a arted as we Arts F ject -	ad in ID-19 as we with i ell as Fund, - a we	rest II as n-pei bring staff eek-lo	riction Proje rson a ing to estat	ns ea ect Th activit ogeth olishe umm	ised, neatr y inc er th ed the er so	inclu e's p luding ne Sir e You	uding roduc g FY1 ng Fo uth Ai	som ction F and orth C	e pre of Th Rea hoir d Mu	e-panie ne Ad ction for th usic p	demic Idams Youth le first
Actions for next quarter	 The lets is resch As the of 2021 ur such, th The sho Usage 	s and sho leduled fr decommis ntil the ne ne aim is to bws progr targets fo to achieve	ws pro om 20 ssionir w HQ to may co may ramme r Q3 a	ogramm 20. Ing of the is comp kimise th e for 202 are base	e reco Muni plete. ne use 2 is c ed prir	cipal This a of th urrent	nces Buildi additic e buil tly in o on pa	durin ngs o onal o ding devel antor	ig Q3 contir laytir throu opmo nime	B, incl nues, ne us igh ac ent. and	uding FTH age a dditior	the will b at FT nal da	Frusť e the H will aytim ed 20	s par base requ e lets 020 sl	ntomi e for ire w	Coun /eekly	icil m y 9an gramr	eeting 1-5pn ne. A	gs fro n stat	om Oo ff cov	ctober er. As

		11,000	1																			
# 24		10,000																				
Admissions t	o the	9,000				ى			9,819	9,741												
Hippodrome		8,000 -				9,306			6	6												
		7,000			7,711																	
	1				L,T			7,283				7,289	7,387									
Indicator flagging against target		6,000	6,437	72							Ę			35				6				
		5,000		5,772			5,055				5,661			5,735				5,599				
Annual target	18,300	4,000					ς,															
Year-to-date admissions	3,964	3,000																				
Year-to-date		2,000		-															_	2,711		
% annual target achieved	21.7%	1,000			-										0	0	434		1,253			
Year-to-date vs last year	n/a	0 ·	Q1	Q2	Q3 (24	Q1	Q2	Q3	Q4	Q1	Q2	Q3	Q4	Q1	Q2	Q3	Q4	ج Q1	Q2	Q3	Q4
Current quarter		-			7-18				8-19			201		1 -			0-21				1-22	
vs equivalent quarter last year	n/a									Adr	nissio	ns	- C	Quarte	er targ	get						
Usage performance	Cumulative Cumula Current properformance Additional Targets change Althoug cinema screeni	tive targe tive achie ediction f e at year usage p s setting v s to guida h this was running ng of the	nance et = 4 eved for ye -end was b ance i as po at fu new	e to e ,100 = 3,9 ear-e will a mane basec in ear esitive II cap Bond	end-Q2 64 (136 nd, ba chieve ce infor d on lim rly Augu e for the bacity. H movie,	5 ad sed clos rma nited ust r e Hi How , <i>No</i>	miss on tion tion cap remo ippo ever o Tim	ions perfettarge bacity byed drom c, we be to b	belov ormai et, hei for (socia e, it were Die.	v targ nce t Q1 ai I dista does plea	get, e to er his in nd Q ancin n't n sed t	equation nd-Q2 ndicate 2, wit ng fror ecess to be	ng to 2 and or is o h 10 m cin arily able	96.7 d slig curre 0% c ema mea to op	% of phtly ntly fl apac opera n that erate	cumu belo agge ity no ating at au at au at fu	ulativ w-tar ed AN ot ret guide dienc ull caj	e targ get a IBER urning elines es an pacity	admis 2. g unt 5. re rea v ahea	il Q3 ady t ad of	s, are . Hov o retu sche	vever, urn to duled
Reasons for variances Actions for	 audience Overall Our oth season (examp) New rel Our Tas Easy Stoour first Epic of Our thir Q3 star of screet 	2 progran ces althou uptake for er extern s – The le – Wes leases ind ste of Sile reet & Wi t and sec Everest) d highest ts with a t	igh w or the ally fi Show t Side clude ents s rong <i>i</i> cond I for th t atter two-w nts lin	ere p Q2 p unde Goe Stor d Hip easo Agair highe e qua nded veek	laying v rogram d progra es On; y; Ente podrom n (silen n (doubl est 'per arter. <u>screeni</u> run of <i>N</i> to natic	when me v amn Blace er the er the scree ing v No T onal	n ca was ne s ck E e Dra staple n wit II); T eenir was <i>ime</i> even	pleasity pleasitrand noug agon es' su h live he Ep he up the o To D To D	y was sing w FAN h; an ; For uch as pic of take' <u>penir</u> <i>ie</i> alo Challe	limite vith a /BFI d Re Sama s Dre ic ac Ever (105 ag nig ng w	ed. S rang Film eel W a) ha eam H comp est a 5 and 5 and 9 ht of ith a	<i>pace</i> e of ti Exhik /omer ve ge Horse banim nd GF 101	Jam: tles p bition n and nerat ; Sup ent) - RASS atten <u>time t</u> er of	A Ne perfor Fund the ted p perno part S: A N idance to Die othe	ew Le ming d has titles ositiv va; A d of ou lation ces re e on 3 r pote	egacy well prove and e aud nothe ur yea i's Ba espec 30 Se ential	v perfe acros vided l scre dienc er Ro ar-rou attle fe ctively ept (9 high	ormer ss a n resor eening e fee ound; und H or Sur y for 1 2 atte -achie	d bett umbe urces g eve dbacl The I lippfe rvival Easy endar eving	ter ea er of s to d ents w Last l st off whice Stre nces) titles	arly Au scree eliver within Bus. Fer inc th ach et and s, a nu	ugust. nings. short each cluded nieved d The
next quarter	• We aim	for Q3 a to comp towards	olete	the fi	inal dra	ift of	f our	thre	e-yea													

		55,000	1																		
# 25		50,000																			
Participation		45,000	51,291																		
Cultural Servactivities	vices	40,000	- -	2								45,831									
		35,000	-	42.073	38,316	38,081															
		30,000	-		38,	38,															
Indicator flagging against target		25,000	-					30,554	29,503	27,018			28,175								
Annual target	48,500	20,000						-		27,(28								
Year-to-date participation	15,465	15,000		15,543						-	13,916							-			
Year-to-date % annual target achieved	31.9%	5,000					11,145		-		13,			0	324	2,883	1,837	4,401	11,055		
Year-to-date vs last year	1 4670.4% + 15,132	0	Q1	Q2 Q	3 Q4	Q1	Q2	Q3	Q4	Q1	Q2	Q3	Q4	Q1	Q2	Q3	Q4	Q1	Q2	Q3	Q4
Current quarter vs equivalent quarter last year	1 3312.0% + 10,731			2017-18	3		2018		Parti	icipa		9-20 <mark>–</mark> (Quart	er targ		20-21			20	21-22	
Usage performance	Cumulative Cumula Current pre performanc Additional Above t	tive targetive achi diction f e at year usage p	mance et = 13 eved = or yea or yea -end v erform	to end 3,500 15,465 Ir-end, vill achie nance i nce in C	5 (1,95 based eve tai nform Q1 pos	6 part on in get, h ation	ticipat icreas ience d us w	ions ed p this i vell a	above erfori ndica	e tar man ator i	get, e ce to s curr	equat end rently sed th	ing to -Q2 a flago	o 114 and a ged G	.5% d above GREE	of cur e-targ N.	nulat jet pa	ive ta articip	oatior	ns, ai	re that
Reasons for variances	 Our Cu deliver a most im <u>Great Place</u> Througl celebra events a On-goir new art <u>Performing a</u> Nutshel Helix ar keen to We hav 	mmer ac ly outdoo uptake a ltural Co summer pacted b nout Aug tion of th and work ag progra cles for t <u>Arts</u> I Theatre ad on Kin see live	or, maa across ordina activitio y COV gust, w le area shops ammes the Ou e, fund onneil Et theatro red FY	sk wear all activitors and es prog /ID-19 a ve deliv a's indu in Den s continu r Storie led thro state. T e once a 'T, sinc	ring, e vities. d ADC ramme and the ered (stry, e ny, Gr ued th s web bugh C Fugh C F	tc). He es for Canal Cology anger rough site. reativ oducti	forminn childrr ring in Enco y and nouth Q2 ir e Scc ion wa	er, th ng Ar en, y i pove futur and futur and futur and clud btlanc as a as a	e rela ts) se oung erty (¹ rs wit re. Th Bo'ne ing H I Tou I Tou small n onl	axing ecure peo with th th nis w ess. lidde l, ou ine o	g of th ed MC ple an suppr ale Tru vas fo en He Thea tdoor	nese GS and fail ort of ust E Illowe ritage tre a pres After	guide nd Ci milies loca vents ed in e rese and D entat	elines reativ and com com s tean Septe earch earch ance ion a sultati	in A re Sc we ta muni m an embe with Fun af	ugus otlan arget ty org d Sc er by volu d, pe ttract	t 202 d fun ed tho ganis cottish The nteer erform ed er ne gro	ding, ese p ation Car Big I rs and rs and hthus oup,	ntribu resp prima s). Dig: a Dig: a d the Allotr iastic we n	this archa nent' anovec	to very vely, to t those was a eology ation of at the liences d to 'in

	• Our Talks programme resumed and spanned across several of the Q2 events including The Big Dig (Aug 2021) and Big Roman Week (Sept 2021). The programme included a combination of online and in-person talks.
	Exhibitions
	Our two temporary exhibitions at Callendar House, Our Stories: Views of Our Past and Local Heroes (works by Elizabeth Blackadder and Alan Davie) continued to generate good attendances. We used themes from the Local Heroes exhibition to develop our summer activities programme.
	• At this stage we don't anticipate significant changes to how we deliver participatory activity in Q3. Our initial planning for YMI is, guidelines permitting, to move to 'in school' delivery in primary schools from Q4.
Actions for	• We have secured a three-month extension to Great Place to allow the completion of a number of the projects that were stalled due to COVID-19.
next quarter	• FYT sessions will focus on development of a film project (funded by Creative Scotland) that we developed during spring and summer knowing that the return to live performance could not be guaranteed in Q3.
	• A key aim for Q3 will be establishing a plan for heritage engagement activity moving forward in context of our recovery planning from COVID-19 and the project end for Great Place.

		25.000																				
# 26		25,000 -																				
Visits to Calle	endar	22,500 -																				
House	Fildal	20,000 -										21,757										
		17,500 -						20,219			19,589	21										
		15,000 -		17,096			18,310	2	17,041		19,		51									
Indicator flagging			15,571	17,	86				17,	43			16,551									
against target	-	12,500 -	H		14,498					14,343				t								
Annual target	30,000	10,000 -				11,029								11,494							•	
Year-to-date		7,500 -				H																
visits	9,931	5,000 -					_									-				6,079		
Year-to-date % annual target achieved	33.1%	2,500 -			-				-	-					0	507	4,329	0	3,852	6,0		
Year-to-date vs last year	1858.8% + 9,424	0 -	Q1	Q2	Q3	Q4	Q1	Q2	Q3	Q4	Q1	Q2	Q3	Q4	Q1	Q2	Q3	Q4	Q1	Q2	Q3	Q4
Current quarter vs equivalent quarter last year	1099.0% + 5,572			201	7-18			201	8-19	V	isits	201	9-20 <mark>–</mark> Qu	arter	Targe		20-21			20	21-22	
Usage performance	 Q2 achi Cumulative Cumula Cumula Current pre- will fall shore Additional 	tive targe tive achie diction fo t of targe usage p	,079 nanco et = 1 eved r year t, her erfor	e to e 4,580 = 9,9 r-end nce th manc	end-() 31 (4 , bas nis ind ce inf	Q2 4,649 ed or dicato form	visits n perf or is c ation	belo orma currer	w tar ince to ntly fla	get, e o enc agge	equat d-Q2 d RE	ting to and b D.	o 68.′ pelow	1% 0	f cun	nulativ	ve tar	-		,	at ye	ar-enc
Reasons for variances Actions for next quarter	 Q2 is us from ou The reg are muc In July, from 11 Afternood Afternood The Ma moving Staffing 	slots an sually pea twith the pular bus ch lower t Callenda th August on teas h on Teas v on to the shortage h we are	ak tim UK. tours than p ar Hou , we l nave l will st eam a e year es sho not d	e for i In Q2 s such ore-C use w have been art or are w -roun ould b eliver	vas s seen vas s susp vorkir d officient vorkir	nation had c Outla D-19. till op n inc pende Nove ng on er. to ea he Ch	nal vis only 2 inder peratii creas ed fro mber i pror ase fo nristm	sitors 214 ov visits ng wi <u>e in v</u> m 27 and noting	to Ca verse s etc., ith bo <u>risitor</u> 7 th Se 101 h g the ng a	illenc as vi are okec num ptern ave after	lar Ho sitors rare l time bers. ber t been rnoor	com and, eslots hroug sold tea	but co pared for th and gh to in the offer ful ro	d with redu redu Nov e first , with	n 3,5 w coa ced o embo t two n a c of reo	76 in ach to capao er du days urren cruitm	Q2 2 ours v city. S e to s of go t focu	019. we ar Since staffir bing c us on	reop ng sh on sal	eivin ening ortag e. stma	ig, nu g as r ges; F as and	mbers norma estive

# 27		2,000 -																				
# 27 Visits to Kin	neil	1,750 -					1,825															
Museum		1,500 -					F															
		1,250 -		1,249				1,389														
Indicator flagging against target	0	1,000 -	1,119	1,2				-			948	1,011										
Annual target	1,200	750 -			711				806		94	1,										
Year-to-date visits	992	500 -			7	629		-		591			467						597			
Year-to-date % annual target achieved	82.7%	250 -											4	352	0	0	63	0		395		
Year-to-date vs last year	n/a	0 -	Q1	Q2	Q3	Q4	Q1	Q2	Q3	Q4	Q1	Q2	Q3	Q4	Q1	Q2	Q3	Q4	Q1	Q2	Q3	Q4
Current quarter vs equivalent quarter last year	n/a			201	7-18			201	8-19	V	isits	201	9-20 <mark>–</mark> Qu	arter	 Targe		.0-21			202	1-22	
Usage performance	 Q2 achi Cumulative Cumula 	et = 404 ieved = 3 e perforn tive targe tive achie diction fo	n anc et = 6 eved r yea	e to e 89 = 992 r-end	end-() 2 (30: I, bas	Q2 3 visi sed o	ts abo n incr	ove ta rease	arget, d per	equa forma	ating ance	to 14 to en	4.0%	5 of c 2 and	umula	ative	-				erforn	nance
Reasons for variances		ave beer ual figure							in Q2	; the	se us	sually	cont	ribute	a hiç	gh nu	mber	of vi	sitors	to th	e mu	seum.
Actions for next quarter		ctober, w age partic													e, sta	ırting	from	the r	nuse	um. 1	⁻his s	hould

# 20		2,250 -																				7
# 28 Outdoor Acti	vities	2,000 -																	1			_
participant so provided		1,750 -																1,941				_
P . • • .		1,500 -																				-
Indicator flagging		1,250 -								1,374					1,306							_
against target	v	1,000 -		1,096	1,171	1,177			59		59				1,							_
Annual target	1,700	750 -	696		000	_	791		1,029		1,029	773										
Year-to-date participant sessions	2,472	500 -					75	628				77	538			553		_	531			
Year-to-date % annual target achieved	145.4%	250 -						-					6,	0			0					-
Year-to-date vs last year	1 89.3% + 1,166	0 -	Q1	Q2 C	3 Q4	Q1	Q2	Q3	Q4	Q1	Q2	Q3	Q4	Q1	Q2	Q3	Q4	Q1	Q2	Q3	Q4	
Current quarter vs equivalent quarter last year	↓ 59.3% - 775			2017-1	3		201	8-19 ■ P	artici	pant S		.9-20 ns	– Qua	 arter T		20-21			20	21-22		
Usage performance	Cumulative • Cumula	et = 515 eved = 5 e perforn tive targe tive achi d).	nance et = 1, eved	e to end 065 = 2,47	1 -Q2 2 (1,4	08 pa	articip	ant s	essio	ons a	above	e targ	jet, e	quati	ng ta	o 232		,	umu	lative	targ	et
Reasons for variances	 deliver a Althoug years. S No unde Adult nu 	year was a targeted h overall Schools a er-18 add umbers h and wor	d reco schoo re cho litiona ave re	overy properties of partices of partices of partices of the pa	ogram ipatior o worl or day d due	n num v num v with s have to the	i scho bers a small e take e recc	ol hul are do er gro n pla	os. T wn, oup s ce th	his w the a sizes his qu	vasn't mour at thi arter	repli nt of a s time due t	catec alloca e but to sta	l this ition of for a ffing	year days large shorf	delive er ove tages	ered a erall r	are U iumb	JP fro er of	om pr f days	eviou	us
Actions for next quarter		' allocatio ovision w													greei	ment	with e	educa	atior	servi	ces.	

# 29		350,000 -		×																			
Visits to the	Helix	300,000 -		339,748																318,6 <mark>5</mark> 4			_
		250,000 -	269,578				273,561				10							6	265,557	31			
Indicator flagging		. 200,000 -	2					233,576			238,425	ę						239,179	26				
against target Annual target	1,655,854	150,000 -			154,346							188,440										•	
Year-to-date visits	318,654	100,000 -	-		Ħ	104,364	an 98	an an	100,254	121,001							4		an an				
Year-to-date % annual target achieved	73.0%	50,000 -				10			100				69,694	65,622	0	0	28,914						
Year-to-date vs last year	n/a	0 -	Q1	Q2	Q3	Q4	Q1	Q2	Q3	Q4	Q1	Q2	Q3	Q4	Q1	Q2	Q3	Q4	Q1	Q2	Q3	Q4	
Current quarter vs equivalent quarter last year	n/a			201	7-18			201	.8-19	■ Vis	sits		9-20 - Qua	arter T	arget		20-21			20	21-22		
Usage performance	 Q2 achi Cumulative Cumula Cumula Current pre at year-end Additional 	et = 300,0 ieved = 31 e perform tive targe tive achie diction for will excee	18,654 a ance t = 56 ved = year- ed tarp	to e 50,00 584 -end, get, l	n d-C 0 ,211 , base hence	22 (24,2 ed or e this corm a	211 v n incre s indic ation	isits a easeo cator	above d perf is cur	targo orma rently	et, eo ince t y flag	quatir to end iged (ng to d-Q2 GREI	104.3 and a EN .	3% of above	cum e -tar	ulativ get vi	ve tar	are th	nat p		nance	0
Reasons for variances	due to S Full trace	l catering Scottish G ding resun ions were	overn ned in	nmen n the	it resi Visite	trictic or Ce	ons. entre	and F	Plaza	Café	cate	ring c	opera	tions	on 9	th Au		ble to	trade	e at f	ull ca	pacity	y
Actions for next quarter	ChristmPromotePromote	gift shop las. e free part e catering e weekend	king n loyal [:]	nid-w ty ca	veek rd to	to en enco	ncoura ourag	age v e reti	isitor: urn vi	s to s sits fr	ite ar om r	nd as eside	socia nts.						ally i	n the	e run	up to	D

# 30 Kelpies Tour	tickets	10,000 · 9,000 ·						2														
sold		8,000 · 7,000 · 6,000 ·	m	7,261			7,375	8,697				8,240										
Indicator flagging against target	0	5,000	6,403	-							6,220									5,526		
Annual target	7,250	4,000								4,781												
Year-to-date tour tickets	5,816	3,000 · 2,000 ·		-	3,380	2,679			3,315			an (2,976	2,395					290			
Year-to-date % annual target achieved	80.2%	1,000		-										2,3	0	0	0	0	5			
Year-to-date vs last year	n/a	0 ·	Q1	Q2	Q3	Q4	Q1	Q2	Q3	Q4	Q1	Q2	Q3	Q4	Q1	Q2	Q3	Q4	Q1	Q2	Q3	Q4
Current quarter vs equivalent quarter last year	n/a	-		201	7-18			201	8-19	Tour	Ticket	201 ts Sold	9-20	Quar	ter Ta		0-21			202	21-22	
Usage performance	 Q2 ach Cumulative Cumula Cumula Current preperformance Additional 	et = 3,29 ieved = 5 e perform ative targe ative achie ediction f e at year	,526 nance et = 4 eved or ye -end erfor	e to e ,229 = 5,8 ar-er will e mane	end-C 16 (1 nd, ba xceeo ce inf	22 ,587 ased d, he form	tour on i nce tl ation	ticket ncrea	s abc ased dicato	ove ta perfo or is o	arget orma curre	, equa nce to ntly fla	ating o en agge	to 13 d-Q2 d GR	7.5% and EEN	of cu abov	ımula ve-tar	tive f	arge our 1	licket	is, ar	e that
Reasons for variances	 Staff sh 	ave conti lortages c re had a r	on oc	casio	n hav	ve me	eant v	ve ca	nnot	run t	ours,	altho	ough	all po	sts a				our.			
Actions for next quarter	Continue to promote and operate tours.																					

		35,000 -												1					1		
# 31				34,848																	
Participation programmed		30,000 -		34																	
at the Helix	,	25,000 -																			
Indicator flagging against target	0	_ 20,000 -				18,182															
Annual target	7,500	15,000 -	44			18,:				14,469											
Year-to-date participation	7,240	10,000 -	13,444		9,968		œ		9,810	14	8,820		9,845								
Year-to-date % annual target achieved	96.5%	5,000 -		6,367			3,168	7,002			8)	5,530		0	0	0	0	0	7,240		
Year-to-date vs last year	n/a	0 -	Q1 (Q2 Q3	Q4	Q1	Q2	Q3	Q4	Q1	Q2	Q3	Q4	Q1	Q2	Q3	Q4	Q1	Q2	Q3	Q4
Current quarter vs equivalent quarter last year	n/a	-		2017-18			201	8-19	Part	ticipar	2019 nts		Quarte	er Tar		0-21			202	1-22	
Usage performance	 Q2 ach Q2 ach Cumulative Cumula Cumula Current preperformance Additional After 18 includin The poperties 	et = 2,64 ieved = 7 e perforn ative targe ative achie ediction for re at year	,240 (4 nance f et = 4,00 eved = or year- end wi erform of eve or eve or evely af evely af evely of evely af eve	to end-(92 7,240 (3 -end, ba Il excee ance in ents pos alk for Pa Science	Q2 3,148 ased d, he form tpone arkins Fest	on ir nce tl ation ed du son's ival a	cipati ncrea his in e to and I and C	ons a sed p dicato COVI Pedal anal I	bove erfor or is o D pr Falk Enco	e targ rman curre otocc kirk.	et, eq ce to ntly fla bl, Q2	uatin end- agge saw	ig to f -Q2 a d GR the	176.9 and a EEN retur	9% of above n of a	cum e-targ a nur	ulativ et pa nber	e targ articip of th	ation ird-pa	s, are arty e	e that
Reasons for variances	AdditionFalkirk	Encounter nal £5,000 Science F nding was) of fun ⁻ estival	ding for was du	Can le to l	al En be de	count	ers w	as se	ecure	ed.)VID:	·19.	
Actions for next quarter	DeliverContinuPlan and	ie to work the Helix ie working id fundrais ie develoj	Christr g with e se for F	mas proe external alkirk S	gram partn cienc	me of iers to ce Fe	f Cha o deli stival	se the ver Da in Ma	e Tur ande ay 20	rkey a lion F)22 at	and G Festiv fter su	low F al in ucces	Ride. June ssfully	– Se / sec	pt 20 uring	22. Scot	tish G		nmei	nt fun	ding.

Falkirk Community Trust: Organisational Performance

	2018/19	2019/20	2020/21					
Indicator	total	total	total	Q1	Q2	Q3	Q4	Year Total
Sickness Absence - % days lost	4.46%	4.01%	1.94%	2.26%	3.63%			
Staff Turnover – cumulative	13.9% equates to 67 staff	10.8% equates to 54 staff	9.9% equates to 45 staff	3.7% equates to 17 staff	6.6% equates to 30 staff			
Number of Accidents involving staff and customers	466	365	8	21	43			
Number of complaints and formal enquiries received and dealt with	63	64	14	4	14			
Number of hits on Trust website	819,592	849,428	374,169	188,296	211,193			

- A strong, sustainable and valued organisation

Sickness Absence: Q1 and Q2

2021-22 Q1: Sickness absence was higher than the same quarter last year with 2.26% of working days being lost, equating to 881 absence days. This compares to 1.69% and 512 days lost in Q1 last year.

2021-22 Q2: Sickness absence was higher than the same quarter last year with 3.63% of working days being lost, equating to 731 absence days. This compares to 1.59% and 484 days lost in Q1 last year.

It should be noted that comparisons with last year figures are limited: Q1 and Q2 last year coincided with the onset of national lockdown as part of the response to COVID, meaning a significant part of the Trust's workforce were on furlough and not working. Sickness absence while on furlough should still have been recorded but may not have been notified by employees to their manager in all cases.

Additionally, a new HR recording system in place since August 2021 will affect figures going forward. Absence is now calculated by reference to the actual hours worked by an employee and is more accurate, i.e. absence hours are now based on hours an employee was scheduled to work on a day of absence. This provides for a much more accurate calculation. Previous calculations assumed all employees – both full time and part time – worked 5 days per week.

Staff Turnover

An issue with the availability of turnover figures has not been resolved, with figures available to include those for the 20-21 year-end, 21-22 Q1 and 21-22 Q2 periods.

2021-22 Q1: staff turnover for Q1 was 3.7% (equating to 17 employees leaving the Trust) and is an increase from 2.6% (12 employees) for the same quarter last year.

2021-22 Q2: staff turnover for the Q2 period was 6.6% (equating to 30 employees leaving the Trust) and is an increase from 2.8% (13 employees) for Q2 last year.

It should be noted that comparisons with Q1 and Q2 last year are limited due to the low number of Trust services and venues operating during Q2 last year due to COVID-19.

Staff Headcount

The Trust's headcount at 30th September 2021 was 439 employees.

Accidents Reported

2021-22 Q1: the figure previously reported (9) in the Q1 report has been updated to 21 due to the late reporting of accidents and incidents by Trust staff. These are split between 20 involving members of the public and customers, and 1 accident involving staff.

2021-22 Q2: A total of 43 accidents involving staff and customers were reported to the Trust's Health, Safety and Risk Management Group during Q2 21-22, an increase of 41 (+2050.0%) compared to the same quarter last year. Of these accidents, 41 involved members of the public and customers, with 2 accident involving staff. It should be noted that the majority of Trust venues were closed during Q2 last year, with the majority of Trust staff on furlough, hence the significant increase.

Complaints Received

14 complaints and formal enquiries were received and dealt with during Q2 21-22 with 13 being dealt with at Frontline Resolution (Stage 1) and 1 complaint requiring further investigation (Stage 2). This was 8 more (+133.3%) complaints received than the same period last year.

The increase in the number of complaints received reflects the low number of Trust services and venues operating during Q2 last year due to COVID-19.

Website Performance

- During the Q2 21-22 period our website has seen a significant increase in usage in comparison to last year. It is important to note that Q2 last year was during the height of the COVID-19 pandemic with the country entering a nationwide lockdown, with almost all Trust venues and services closed and suspended. With many facilities, venues and events now reopened website traffic has increased as expected.
- Trust website traffic during Q2 21-22 was significantly higher than the same quarter last year with 211,193 sessions, a 56.9% increase (+76,608 sessions) compared to Q2 last year.
- There were 624,948 page views during Q2, a 91.4% increase and equivalent to 298,490 more page views for the 3-month period compared to last year.
- These website visits were carried out by 127,040 unique visitors (+54.5% on Q2 last year), with 119,193 being new visitors to the website.
- Average session duration was 1m 49sec.