Falkirk Community Trust

Subject: April – June 2019 Quarter One Performance Report

Meeting: Audit and Performance Sub-Group

Date: 15th August 2019

Author: Team Leader Performance Review

1. Introduction

1.1 This is the 2019-20 quarter one report on our performance and covers the 3-month financial period April – June 2019. The report flags relevant current activity or planned action in support of achieving the Trust's strategic objectives.

2. Performance Statement

- 2.1 Attached is a statement with indicator performance presented in the form of bar charts with contextual commentary. Indicators are flagged at the end of each quarter using a red-ambergreen traffic light system. <u>Each flag measures performance against target</u>.
- 2.2 This performance report is presented in a format which aims to enhance clarity and provide a concise report of quarterly performance. A revised format of chart has been introduced for this report. Red bars in charts detail the usage target for each quarter. Information presented numerically alongside each chart enables an 'at a glance' summary including:
 - annual target for current year;
 - year-end performance including variance compared to the previous year; and,
 - year-end performance achieved against annual target.
- 2.3 The flagging status for this period is summarised below:

Green 🕜	This PI is on or above target (at or above target)	There are 16 green-flagged indicators.
Amber 🛆	This PI is slightly below target though performance may be improving (0-10% below target)	There are 9 amber-flagged indicators.
Red 🧶	This PI is significantly below target and performance is not improving (10% or more below target)	There are 7 red-flagged indicators.

- 2.4 An overview of indicator flaggings against target for 2019-20 Q1 is shown in Table 1 on page 3.
- 2.5 Predictions of performance for the year made after the first quarter should be treated with caution; much of the Trust's activity is seasonal or programme driven with performance varying across the year. A clearer indication of performance against target will be possible following the second quarter to the end of September.
- 2.6 Appropriate target setting is a key factor in performance analysis. A review of 2018-19 year-end performance helped inform the setting of final targets for 2019-20 to ensure they remain both challenging and realistic.
- 2.7 Performance in the first quarter was generally positive with successes in several areas. The key performance highlights for Q1 2019-20 include the following (measured as percentage of quarter target achieved):

- Visits to Muiravonside Country Park, 204% of target achieved;
- Participants in programmed activity at the Helix, 165% of target achieved;
- Outdoor Activities Participant Sessions, 137% of target achieved;
- Rounds of golf played, 125% of target achieved;
- Sports Development participant sessions provided, 109% of target achieved
- Admissions to Mariner Health & Fitness Club, 110% of target achieved;
- Admissions to Grangemouth Stadium, 105% of target achieved;
- Admissions to Falkirk Town Hall, 104% of target achieved;
- Visits to the Helix, 104% of target achieved.
- 2.8 Performance which was lower than expected during Q1 (measured against quarterly target) include:
 - Participants in Cultural Services activities, 69% of target achieved;
 - Visits to Kinneil Museum, 73% of target achieved;
 - Admissions to Bo'ness Recreation Centre, 75% of target achieved;
 - Kelpies Tours tickets sold, 79% of target achieved;
 - Admissions to the Hippodrome, 82% of target achieved;
 - Admissions to Grangemouth Health & Fitness club, 88% of target achieved;
- 2.9 Performance information, including the current and all previous quarterly performance reports, is available to view on the Falkirk Community Trust website as follows: http://www.falkirkcommunitytrust.org/about/performance.aspx.
- 2.10 A report on the period July September 2019 will be made at the next meeting of the sub group on 21st November 2019.

3. Recommendation

- 3.1 Directors are asked to note:
 - Progress made throughout the first quarter of 2019-20.

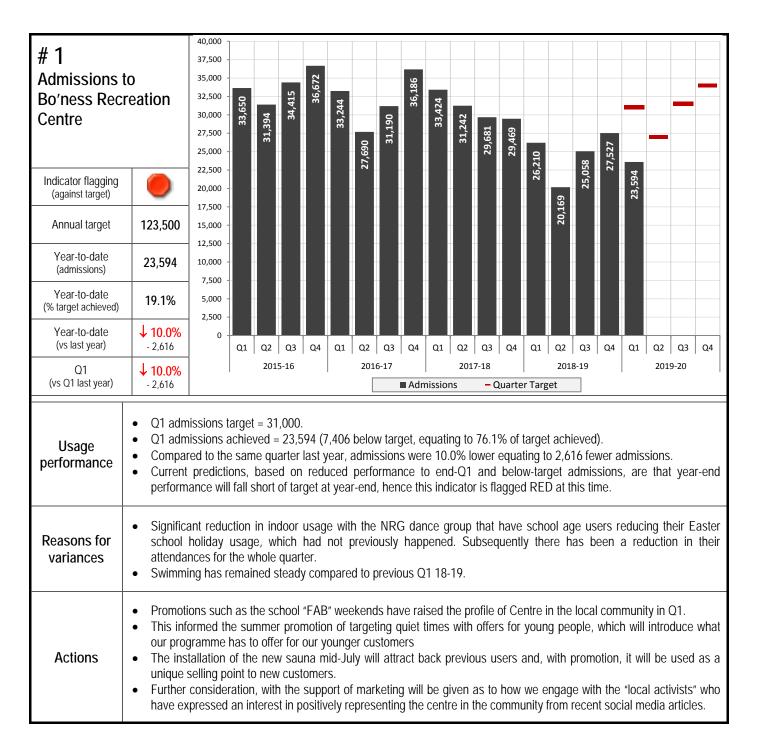
Alistair Mitchell

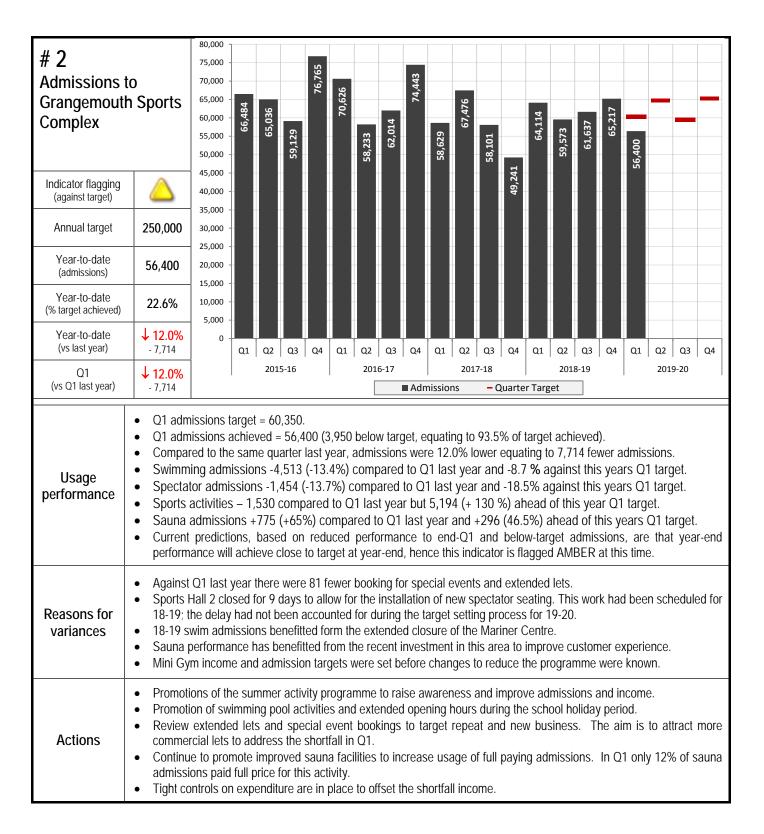
Team Leader Performance Review

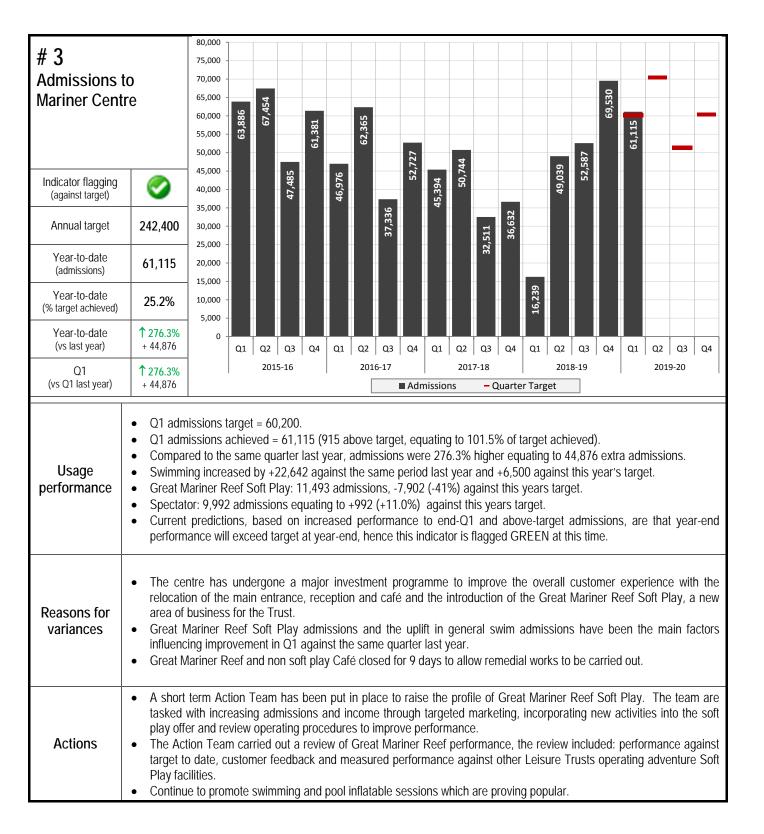
thister whele

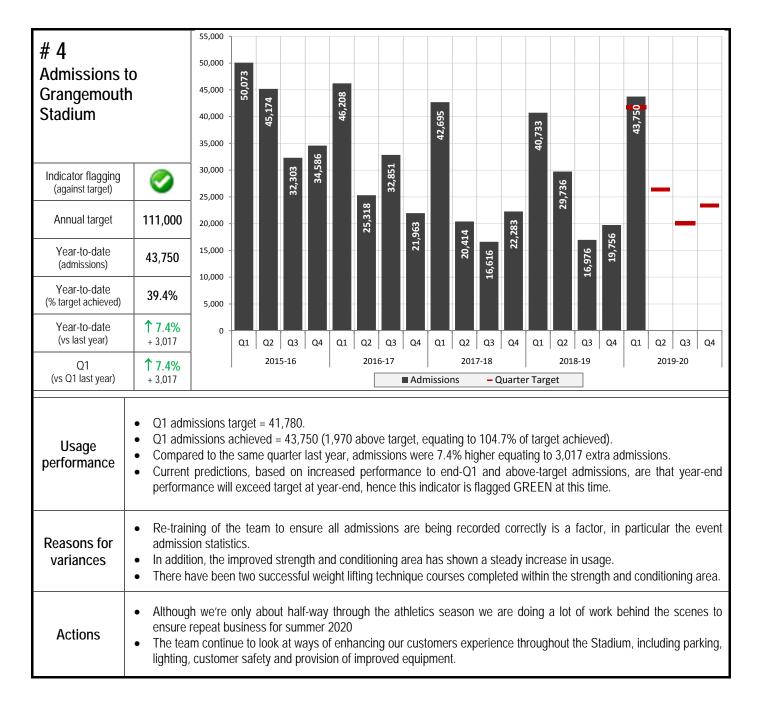
Table 1: Overview of 2019-20 Q1 indicator flagging against target

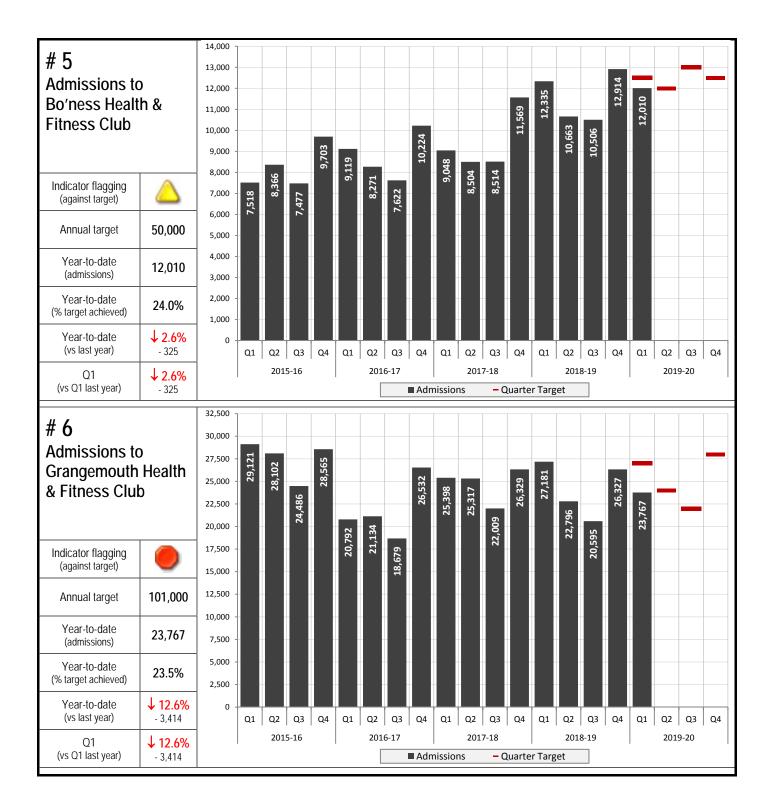
Indic	ator	% target achieved	Flagging	
1.	Admissions to Bo'ness Recreation Centre	76.1%		
2.	Admissions to Grangemouth Sports Complex	93.5	_	
3.	Admissions to Mariner Centre	101.5%	②	
4.	Admissions to Grangemouth Stadium	104.7%	②	
5.	Admissions to Bo'ness Health & Fitness Club	96.1%	_	
6.	Admissions to Grangemouth Health & Fitness Clubs	88.0%		
7.	Admissions to Mariner Health & Fitness Club	109.9%	②	
8.	Admissions to Stenhousemuir Health & Fitness Club	102.2%	②	
9.	Admissions to all Health & Fitness Clubs combined	97.6%		
10.	Health & Fitness Programme Initiative Participation	91.6%	_	
11.	Admissions to Neighbourhood Sports Centres	82.5%	0	
12.	Out of hours admissions to Community Use High Schools	96.3%	_	
13.	Rounds of golf played	128.0%	②	
14.	Visits to Muiravonside Country Park	204.0%	②	
15.	Sport Development participant sessions provided	111.0%	②	
16.	Active Schools number of distinct participants	99.8%	②	
17.	Active Schools participant sessions provided	109.2%	②	
18.	Active borrowers at public libraries	97.7%		
19.	Issues from public libraries	97.4%		
20.	Visits to public libraries	100.5%	②	
21.	Usage of public access terminals in libraries	91.7%		
22.	Resources added to library stock – Adults	108.5%	②	
23.	Resources added to library stock – Junior	117.7%	②	
24.	Admissions to Falkirk Town Hall	103.8%	②	
25.	Admissions to the Hippodrome	81.7%		
26.	Participants in Cultural Services activities	68.9%		
27.	Visits to Callendar House	97.9%		
28.	Visits to Kinneil Museum	72.9%		
29.	Outdoor Activities participant sessions provided	137.4%		
30.	Visits to the Helix	103.7%	②	
31.	Kelpies Tour tickets sold	78.5%		
32.	Participants in programmed activity at the Helix	165.4%	②	

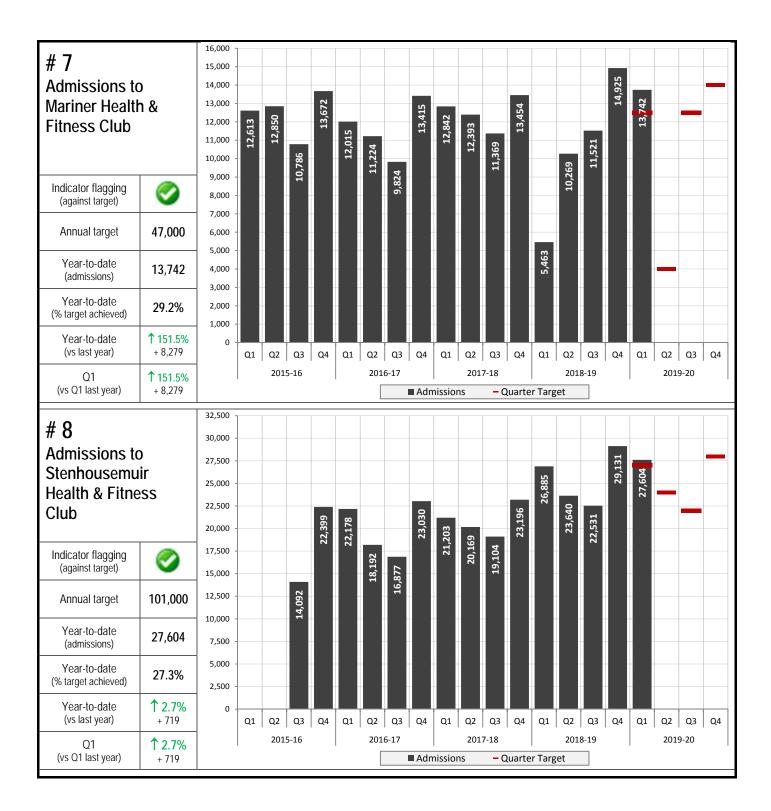


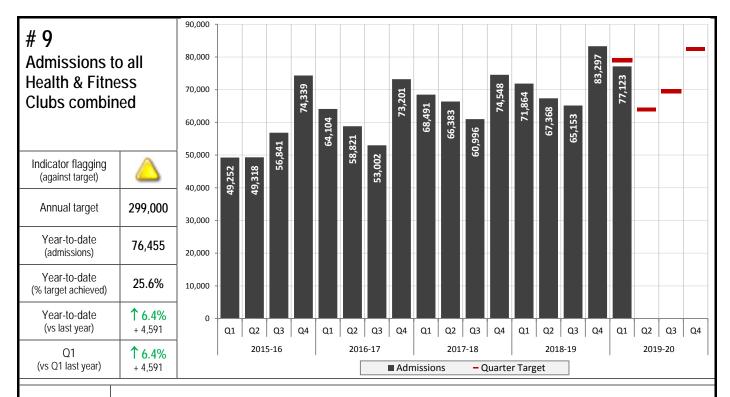












Bo'ness Health & Fitness Club (# 5)

- Q1 admissions target = 12,500.
- Q1 admissions achieved = 12,010 (490 below target, equating to 96.1% of target achieved).
- Compared to the same guarter last year, admissions were 2.6% lower equating to 325 fewer admissions.
- Current predictions, based on reduced performance to end-Q1 and below-target admissions, are that year-end performance will fall short of target at year-end, hence this indicator is flagged AMBER at this time.

Grangemouth Health & Fitness Club (# 6)

- Q1 admissions target = 27,000.
- Q1 admissions achieved = 23,767 (3,233 below target, equating to 88.0% of target achieved).
- Compared to the same quarter last year, admissions were 12.6% lower equating to 3,414 fewer admissions.
- Current predictions, based on reduced performance to end-Q1 and below-target admissions, are that year-end performance will fall short of target at year-end, hence this indicator is flagged RED at this time.

Mariner Health & Fitness Club (# 7)

Usage •

performance

- Q1 admissions target = 12,500.
- Q1 admissions achieved = 13,742 (1,242 above target, equating to 109.9% of target achieved).
- Compared to the same quarter last year, admissions were 151.5% higher equating to 8,279 extra admissions.
- Current predictions, based on increased performance to end-Q1 and above-target admissions, are that year-end performance will exceed target at year-end, hence this indicator is flagged GREEN at this time.

Stenhousemuir Health & Fitness Club (# 8)

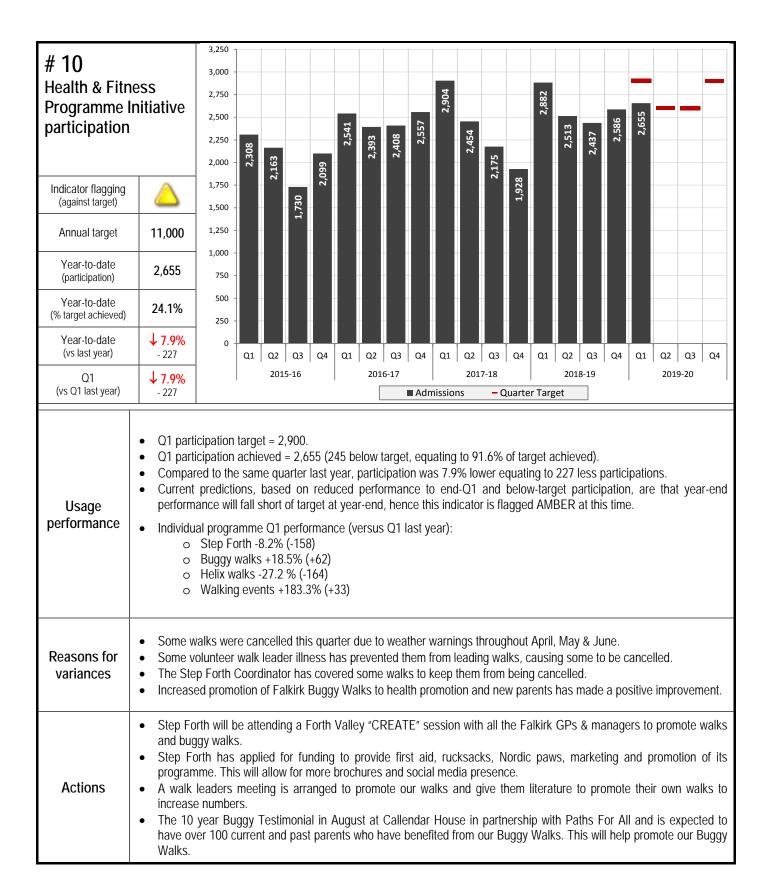
- Q1 admissions target = 27,000.
- Q1 admissions achieved = 27,604 (604 above target, equating to 102.2% of target achieved).
- Compared to the same quarter last year, admissions were 2.7% higher equating to 719 extra admissions.
- Current predictions, based on increased performance to end-Q1 and above-target admissions, are that year-end performance will achieve target at year-end, hence this indicator is flagged GREEN at this time.

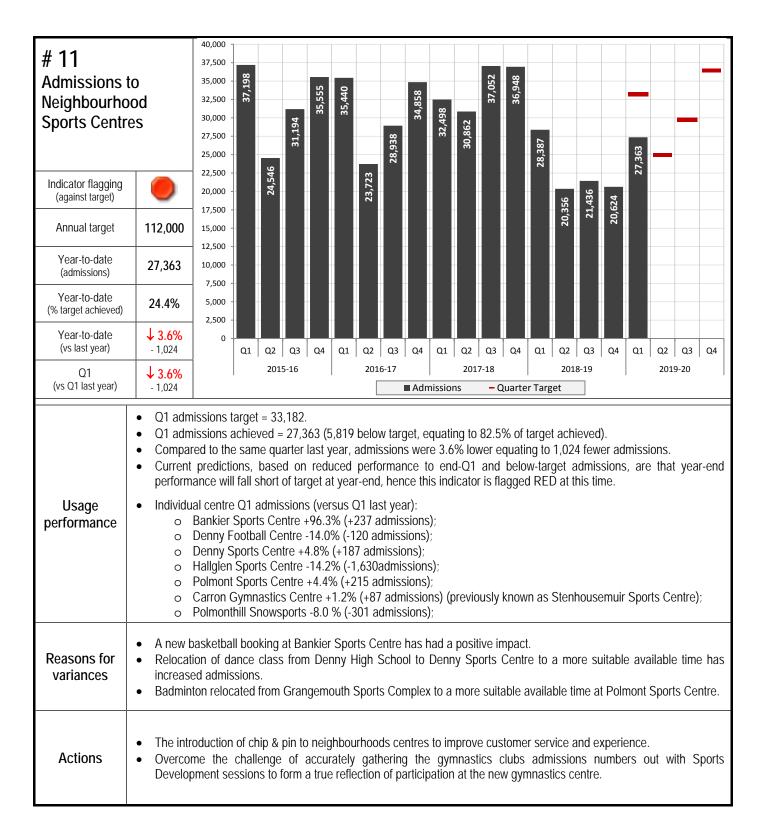
All Health & Fitness Clubs combined (# 9)

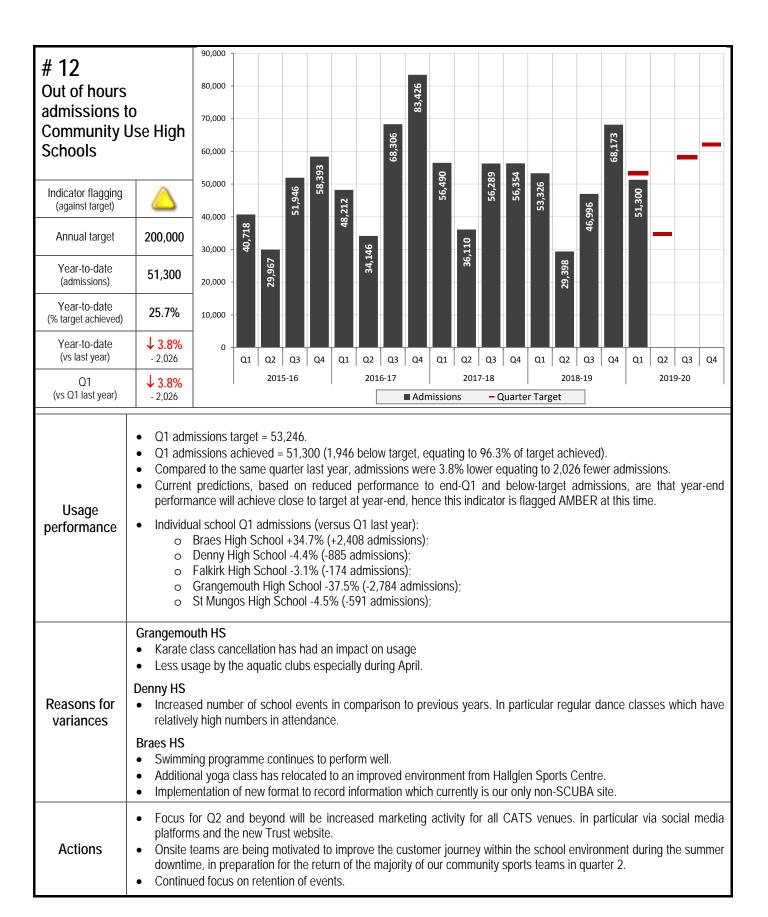
- Q1 admissions target = 79,000.
- Q1 admissions achieved = 77,123 (1,877 below target, equating to 97.6% of target achieved).
- Compared to the same quarter last year, admissions were 7.3% higher equating to 5,259 extra admissions.
- Current predictions, based on increased performance to end-Q1 but below-target admissions, are that year-end performance will achieve close to target at year-end, hence this indicator is flagged AMBER at this time.

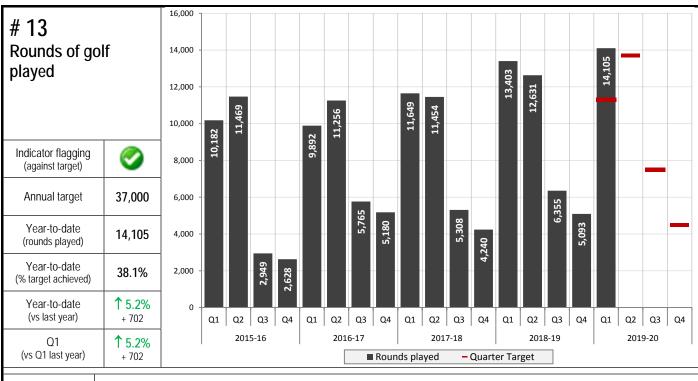
Page 10 of 35

	Bo'ness usage decreased due to a 5-day closure for refurbishment.
Reasons for variances	 Grangemouth gym usage was lower than last year and below target. This may be due to increased usage last year with migration of customers from the Mariner H&F club while the Mariner Centre was closed for softplay works.
	 Grangemouth has also started the new financial year well achieving 102% of income target. Grangemouth is the heart of our business and memberships are still strong.
	Mariner usage is above target and is on course to achieve overall usage target for the financial year. Increased usage compared to last year is partly accounted for my last year's 7-week closure.
	Mariner income is behind target and is a concern. After the 7 weeks closure last year Mariner has taken some time to recover. It also requires investment in terms of their Health & Fitness provision and plans are in place for this.
	• Stenhousemuir usage is above target and are on course to over achieve the target for the year, following good performance during the May membership campaign. Stenhousemuir sold the highest volume of new members and is reflected in usage and income.
	• Stenhousemuir income is strong having achieved 107% of target. On course to over achieve usage target for the financial year. Potential plans to extend Stenhousemuir to meet customer demand are in place.
	Currently working on our September membership campaign – our 2 nd biggest of the year with the key goal to generate income and gain new members.
Actions	We will be launching our new fitness class timetable on 1 st July – this should support our improved performance over the coming months.
	Currently planning Mariner's new Health & Fitness provision with larger new gym and additional fitness studios. This will be the first ever immersive studio in Scotland – placing Falkirk on the map for fitness.









Grangemouth Golf Course

- Q1 rounds played target = 9,500.
- Q1 rounds played achieved = 12,157 (2,657 above target, equating to 128.0% of target achieved).
- Compared to the same quarter last year, rounds played were 7.0% higher equating to 796 extra rounds played.
- Current predictions, based on increased performance to end-Q1 and above-target rounds played, are that year-end performance will achieve target at year-end.

Callendar Park Par 3 Golf Course

- Q1 rounds played target = 1,800.
- Q1 rounds played achieved = 1,948 (148 above target, equating to 108.2% of target achieved).
- Compared to the same quarter last year, rounds played were 4.6% lower (-94).
- Year-to-date performance is currently 4.6% lower than last year, equating to 94 less rounds played.
- Current predictions, based on reduced performance to end-Q1 but above-target rounds played, are that year-end performance will achieve target at year-end.

Overall combined

- Q1 rounds played target = 11,300.
- Q1 rounds played achieved = 14,105 (2,805 above target, equating to 124.8% of target achieved).
- Compared to the same quarter last year, rounds played were 5.2% higher (+702).
- Year-to-date performance is currently 5.2% higher than last year, equating to 702 extra rounds played.
- Current predictions, based on increased performance to end-Q1 and above-target rounds played, are that year-end performance will achieve target at year-end, hence this indicator is flagged GREEN at this time.

- The condition of Grangemouth Golf Course is excellent, with improvements made to key routes which customers have commented on favourably. This is encouraging more play.
- The start of the season did not suffer due to late frost or snow which we have previously experienced around Easter
- The course is being promoted on social media through a new Facebook page and targeted marketing.

Callendar Park Par 3 Golf Course

Grangemouth Golf Course

- Small shortfall in uptake of annual season passes, most of which from long standing regular customer who have cited the poor condition of greens as their reason for not renewing.
- The Augusta Masters in April usually produces a spike in admissions but this year it coincided with a bitterly cold easterly wind which may have discouraged some play.

Actions

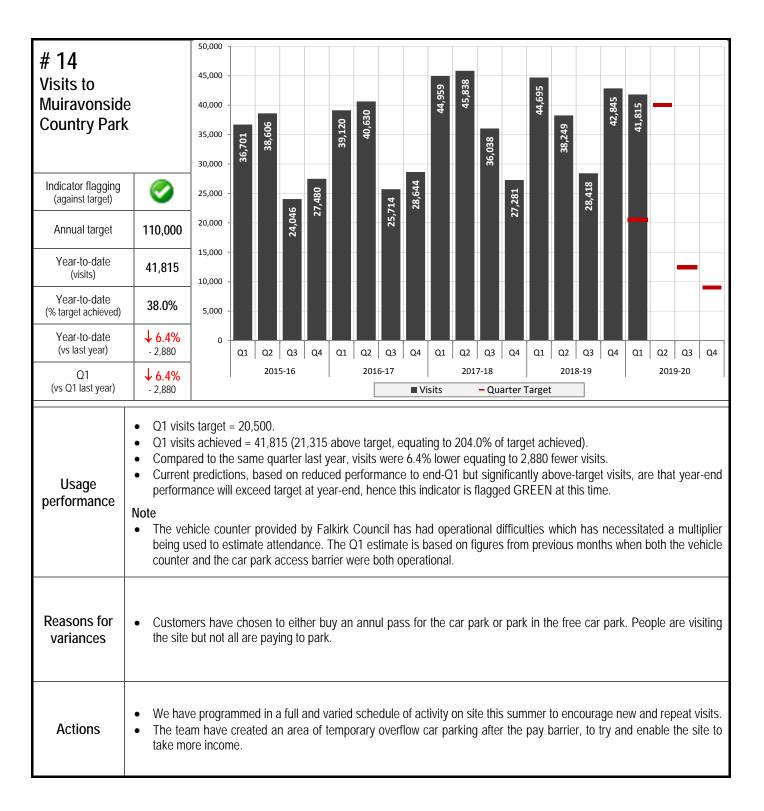
Reasons for

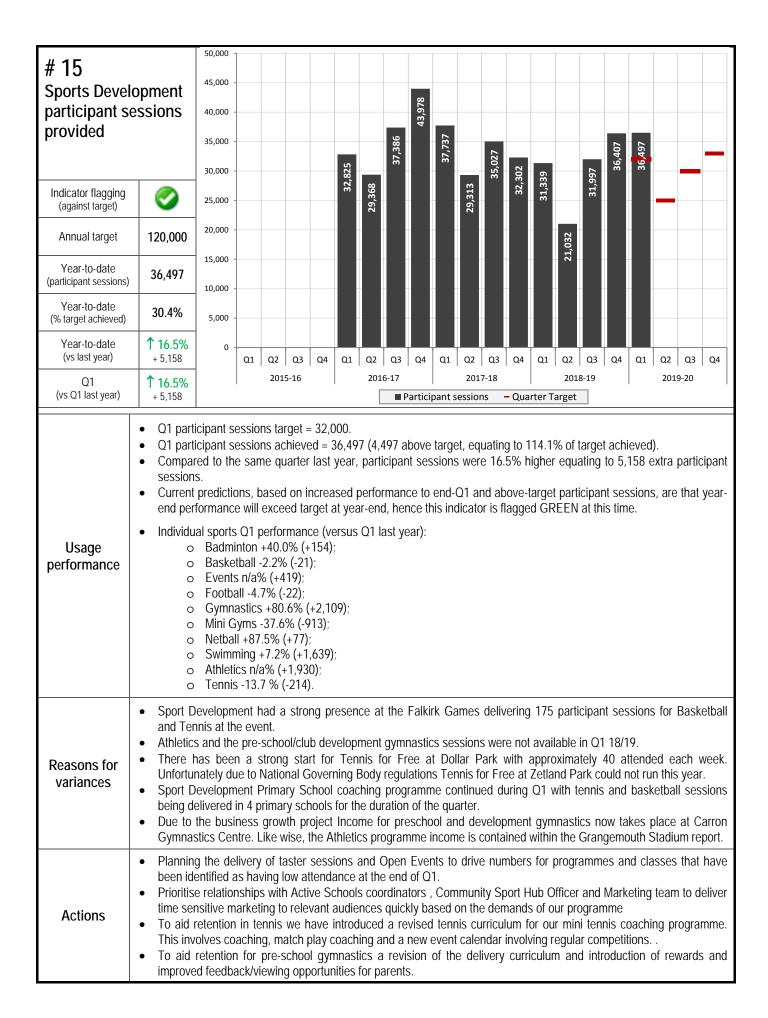
variances

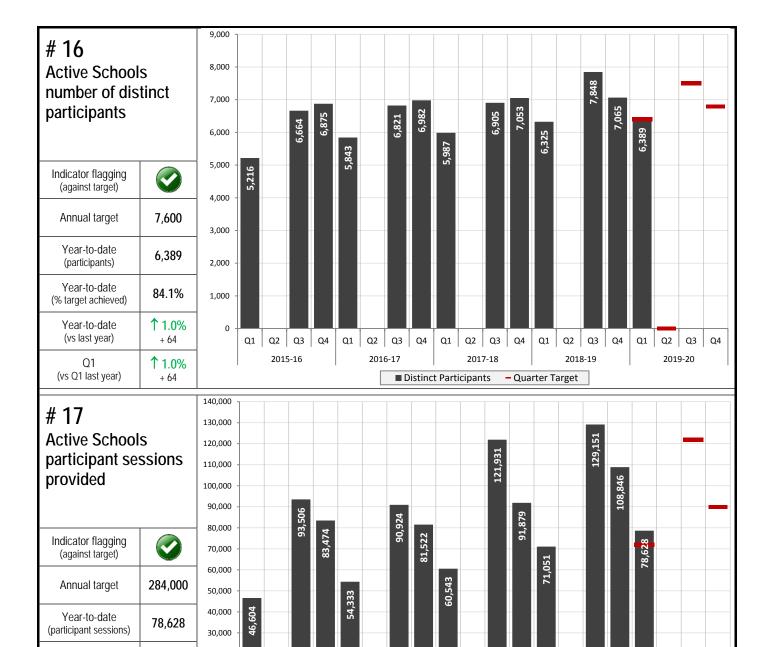
Usage

performance

- We will continue to market the course, particularly to pay and play customers for the rest of the summer.
- The new reduced staffing model is enabling us to manage revenue costs while still providing a fantastic quality course.







Distinct Participants (PI #16)

• Q1 participants target = 6,400.

20,000

10.000

Q1

27.7%

1 10.7%

+ 7,577

10.7%

+ 7,577

• Q1 participants achieved = 6,389 (11 below target, equating to 99.8% of target achieved).

Q1 | Q2

Q2 Q3 Q4

2015-16

• Compared to the same quarter last year, the number of participants was 1.0% higher equating to 11 extra participants.

■ Participant sessions

Q3 Q4

Q1

Quarter Target

Q2 | Q3 | Q4

2018-19

 Current predictions, based on increased performance to end-Q1 and above-target participant numbers, are that yearend performance will achieve target at year-end, hence this indicator is flagged green at this time.

Usage performance

Year-to-date

(% target achieved)

Year-to-date

(vs last year)

Q1

(vs Q1 last year)

Participant Sessions (PI #17)

- Q1 participant sessions target = 72,000.
- Q1 participant sessions achieved = 78,628 (6,628 above target, equating to 109.2% of target achieved).

Q3

Q4 Q1 Q2

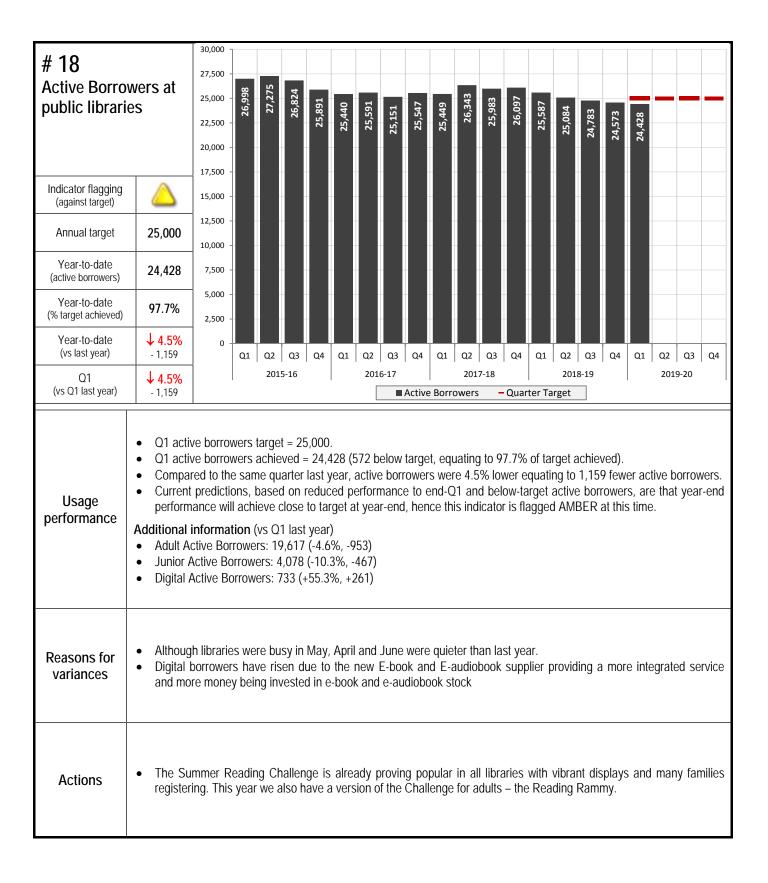
- Compared to the same quarter last year, participant sessions were 10.7% higher (+ 7,577).
- Year-to-date performance is currently 10.7% higher than last year, equating to 7,577 extra participant sessions.
- Current predictions, , are that year-end performance will exceed target at year-end, hence this indicator is flagged GREEN at this time.

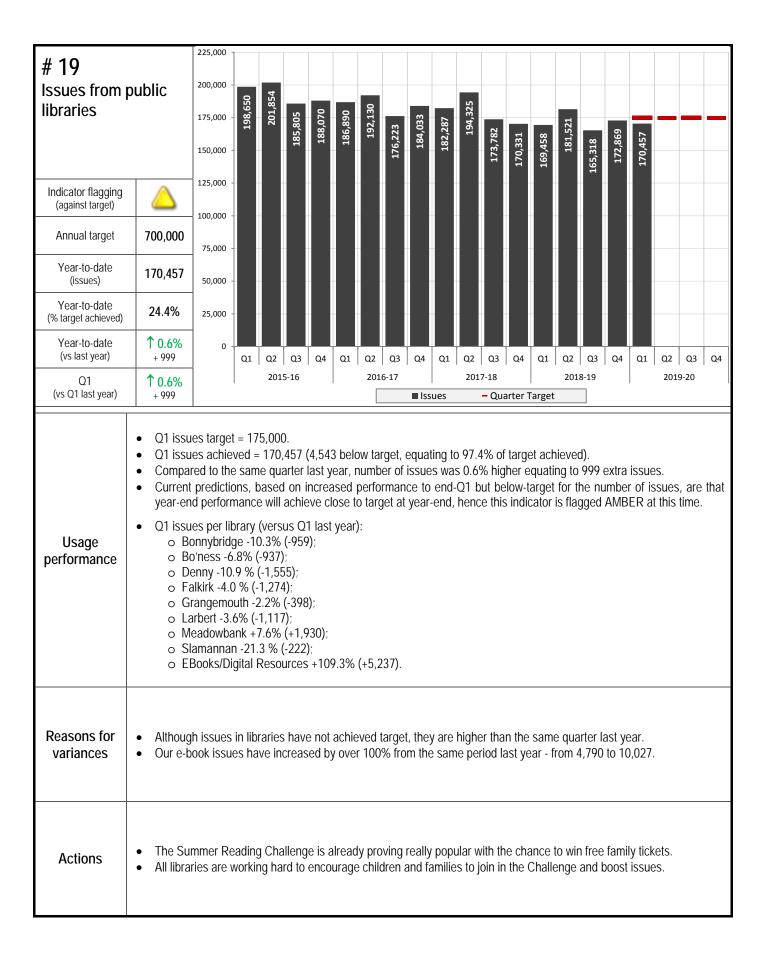
Q2 Q3

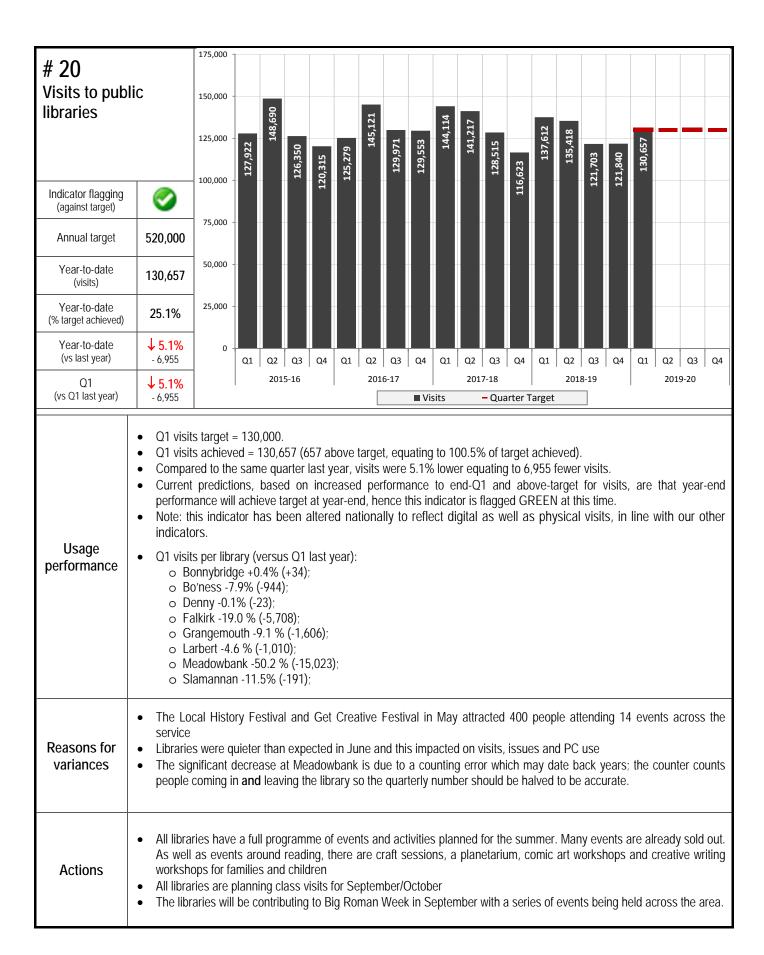
2019-20

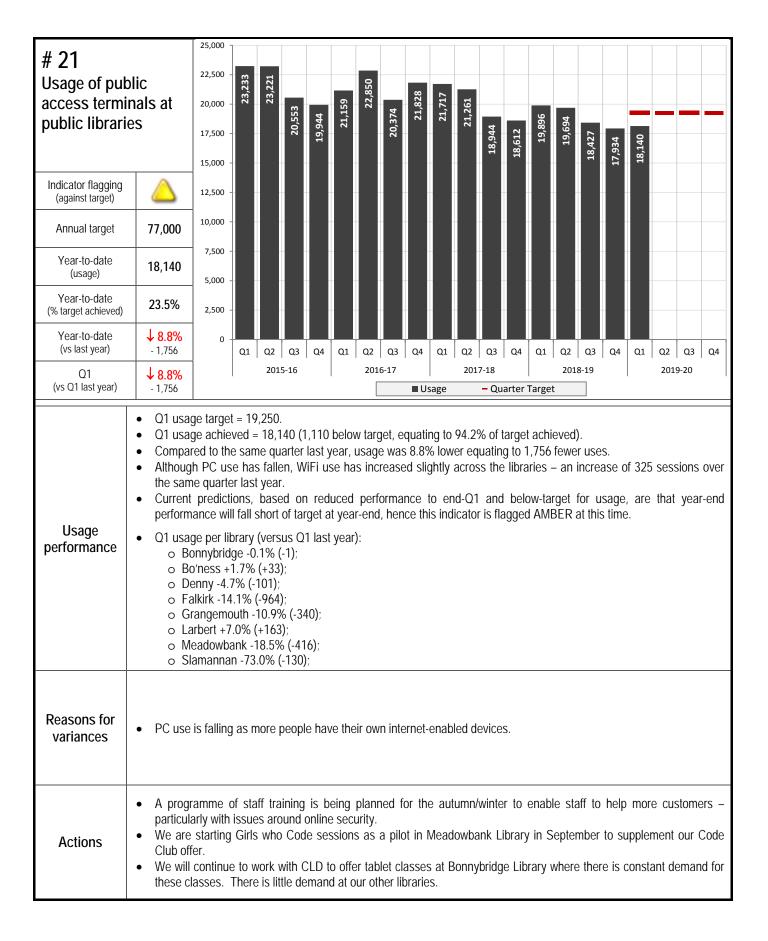
Q1

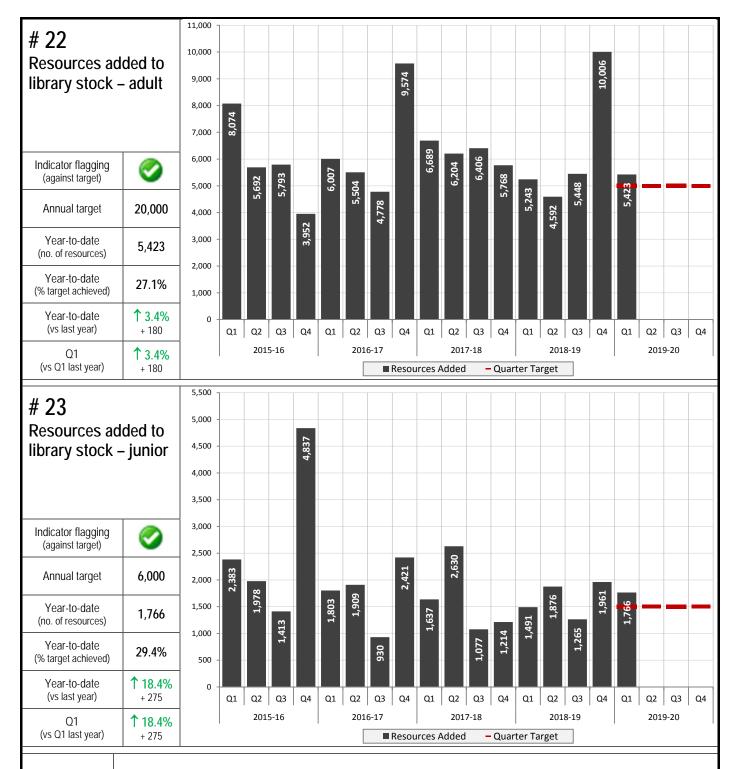
The programme continues to benefit from a long upwards trend. With over 90% of all activity sessions delivered by volunteers the programmes benefits greatly from the depth and strength of our relationships with all schools and clubs locally. Across the programme coordinators, working in partnership with schools, continue to become more adept at targeting disengaged and non-participants. Resulting in the continued increase in distinct participants. Reasons for The use of data in providing context and informing decisions has allowed the team to make more measured, variances reasoned decisions when planning their programmes and activities. We continue to see a number of schools investing PEF money through the Active Schools team and, as a result of the increased profile of Health and Wellbeing, several schools now run breakfast activity clubs. With Q1 aligning with the final term of the school year the programme benefitted from clubs and participants continuing from the previous terms. Continue to embed the programme within schools planning, particularly within the primary programme. Focus on volunteer retention and recruitment. This is a long term goal to counter the longstanding decline in teachers volunteering as staffing levels are reduced and workloads increase in schools. In Q2 the team will experience significant changes to staffing, losing 2 very experienced cluster coordinators. Both moved to new posts out with the Trust. In addition, 3 secondary coordinators will also be changing role as a result of Actions staffing changes within PE departments. This represents 25% of the total team changing at the same time. As such induction, training and integration with the existing team will be of primary importance over the coming months to reduce the impact this will undoubtedly have. With Active Schools programmes being built on personal relationships which can take time to mature, it is anticipated that this may result in a reduction in performance in the short term.











Adult additions to stock (PI #22)

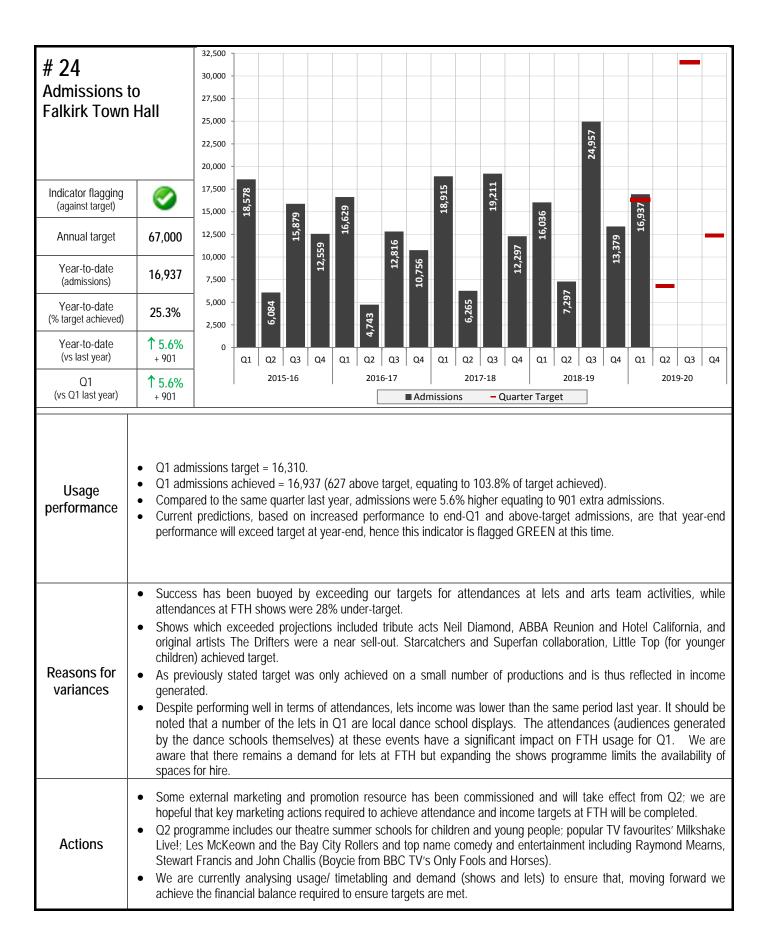
- Q1 resources added target = 5,000.
- Q1 resources added achieved = 5,423 (423 above target, equating to 108.5% of target achieved).
- Compared to the same quarter last year, resources added were 3.4% equating to 180 extra resources added.
- Current predictions, based on increased performance to end-Q1 and above-target for resources added, are that yearend performance will exceed target at year-end, hence this indicator is flagged GREEN at this time.

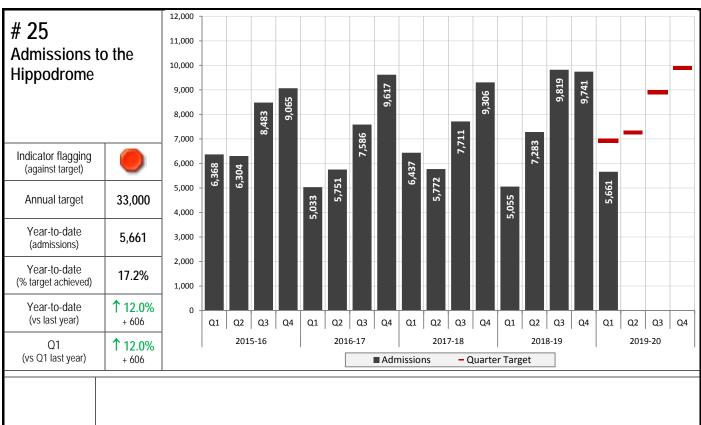
Usage performance

Junior additions to stock (PI #23)

- Q1 resources added target = 1,500.
- Q1 resources added achieved = 1,766 (266 above target, equating to 117.7% of target achieved).
- Compared to the same quarter last year, resources added were 18.4% higher (+275).
- Year-to-date performance is currently 18.4% higher than last year, equating to 275 extra resources added.
- Current predictions, based on increased performance to end-Q1 and above-target for resources added, are that yearend performance will exceed target at year-end, hence this indicator is flagged GREEN at this time.

Reasons for variances	The national procurement framework means we are still getting good discounts on stock.
Actions	 We are purchasing more e-books and e-audiobooks to boost the new service and encourage more people to use the digital services. We are starting to plan Book Week Scotland in November to encourage more visits and issues.





Usage performance

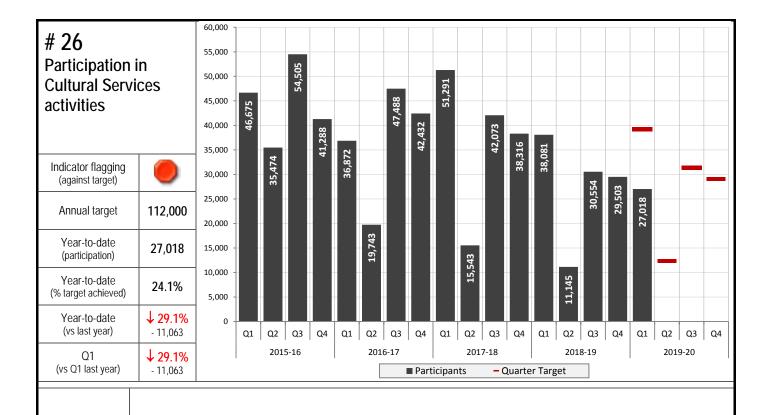
- Q1 admissions target = 6,930.
- Q1 admissions achieved = 5,661 (1,269 below target, equating to 81.7% of target achieved).
- Compared to the same quarter last year, admissions were 12.0% higher equating to 606 extra admissions.
- Current predictions, based on increased performance to end-Q1 but below-target admissions, are that year-end performance may fall short of target at year-end, hence this indicator is flagged RED at this time.

Reasons for variances

- The most significant impact on our Q1 outturn was the very low uptake for the Easter family film, Missing Link. We screened the title on release but only achieved 19% of our attendances target. However, we weren't the only cinema to find ourselves in this position. UK Box Office figures show that on the week of release the film was only 7th in the top ten releases and by the second week it had fallen to 10th. Film industry analysis suggests that the film suffered from a lack of promotional visibility nationwide.
- Our other holiday release for Easter, Dumbo, performed better for us, though still only achieved 45% of target. Dumbo was 2nd in UK Box Office, four weeks after release (when we screened it).
- We had identified both of these titles as key contributors (in terms of attendances and income generation) to the
 achievement of our first quarter targets. Following their poor performance and in order to avoid a shortfall at the
 end of Q1, ADO (Film & Media) identified titles within the remaining programme that could be relatively 'easy
 wins' in terms of achieving /exceeding target and prepared key messaging/ target audience detail to help focus
 promotional activity.
- A short season of films linking to Falkirk Science Festival (The Innocents; The Silence of the Lambs; and Bladerunner: The Final Cut) achieved target across the season.
- In June, Take That Live and NT Live: Small Island generated excellent attendances. We included a Q&A session with one of the actors, Andrew Rothney (a former participant in the Trust's youth film project) as part of our NT Live: Small Island screening.
- The first week of Toy Story 4 at the end of June has been positive and we are confident that uptake will rise further during its run at the start of the school holidays

Actions

- Some external marketing and promotion resource has been commissioned and will take effect from Q2 to mitigate
 against the amount of marketing staff time that continues to be required to support the development of the new
 websites. We anticipate that this resource will assist us to achieve attendance and income targets for Q2 will be
 completed.
- Q2 programme includes new and recent release summer family titles Toy Story 4; and The Lion King. We will also be launching our new programme strand Live (and Encore) Met Opera season in Q2.
- The Hippodrome website was launched in May 2019. The rationale for the website is to ensure clearer, more effective promotion of the Hippodrome and to enable a swifter on line booking process for customers. We are confident that as www.hippodromecinema.co.uk takes off, we will see an uplift in sales over the next period.



Usage performance

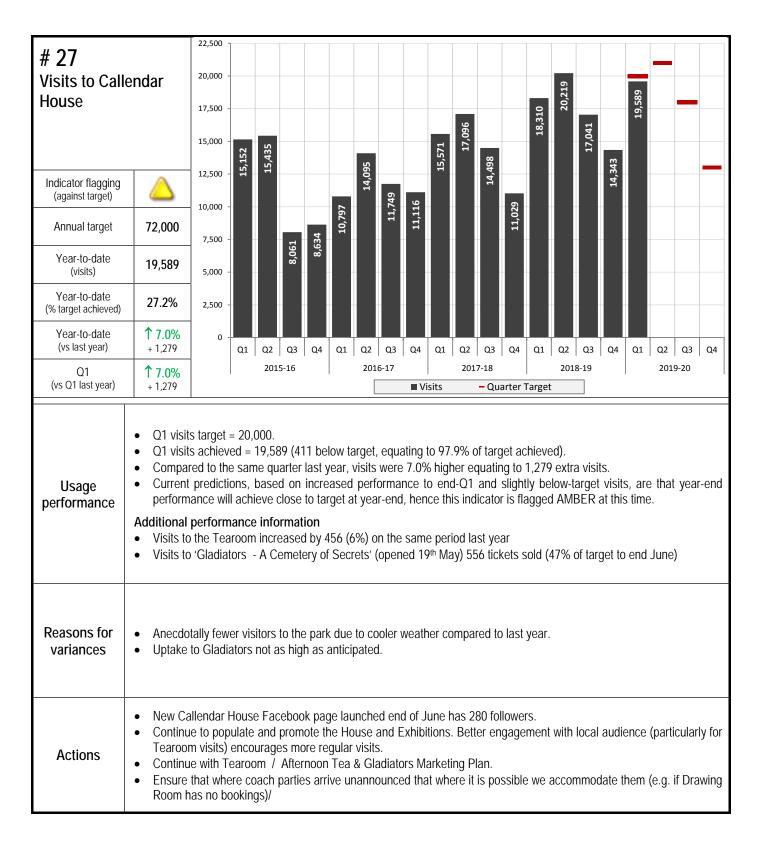
- Q1 participation target = 39,200.
- Q1 participation achieved = 27,018 (12,182 below target, equating to 68.9% of target achieved).
- Compared to the same guarter last year, participation was 29.1% lower equating to 11,063 fewer participants.
- Current predictions, based on reduced performance to end-Q1 and below-target participation, are that year-end performance will fall short of target at year-end, hence this indicator is flagged RED at this time.

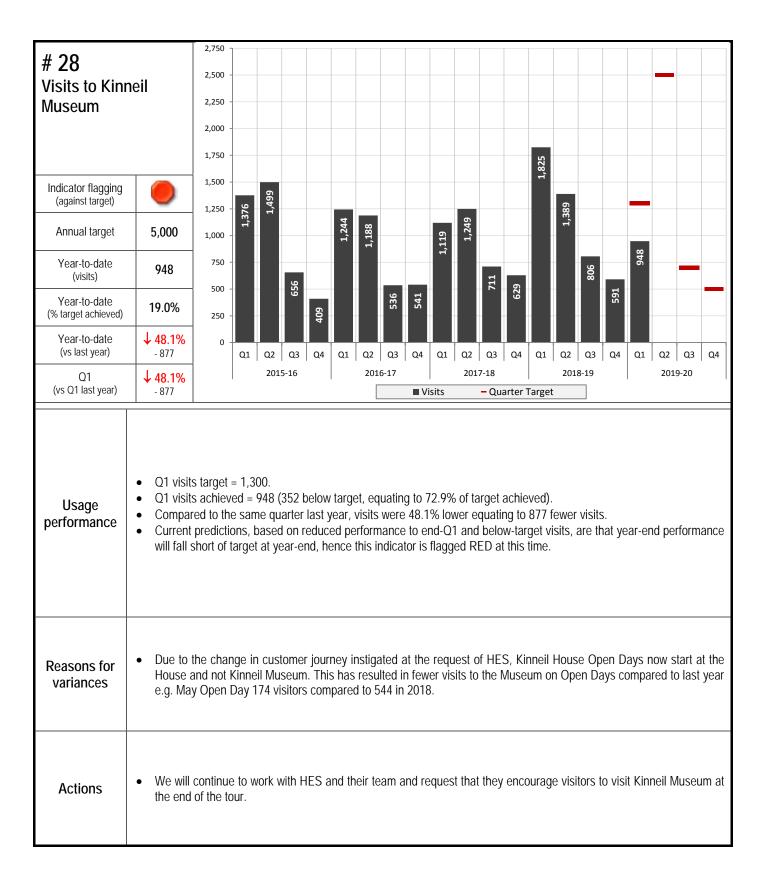
Reasons for variances

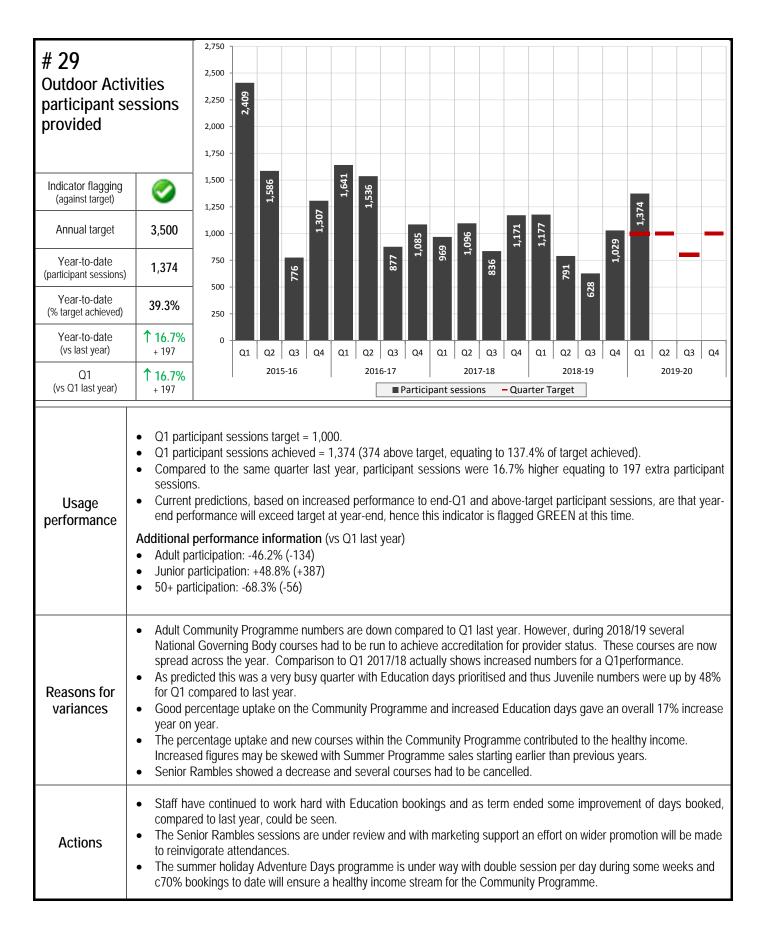
- Our Great Place project is now up and running with a full team complement and in Q1 ran community engagement
 activities at the Dam Fine Day Out in Larbert and the Bo'ness Fair. There will be significantly more Great Place
 community engagement activity in Q2 and the slight delay in recruitment has contributed, in part, to our
 underachievement in usages as our projections were based on full recruitment earlier in the year.
- The first year of our revised approach to YMI concluded at the end of Q1 and we are currently producing year end evaluation and monitoring reports. Feedback from Falkirk Council Children's Services, schools and pupils to date has been very positive. However, the impact of our revised approach to YMI is that in some instances across the programme, more focussed activity is being delivered to smaller groups of pupils which has been a reason for lower participation figures..

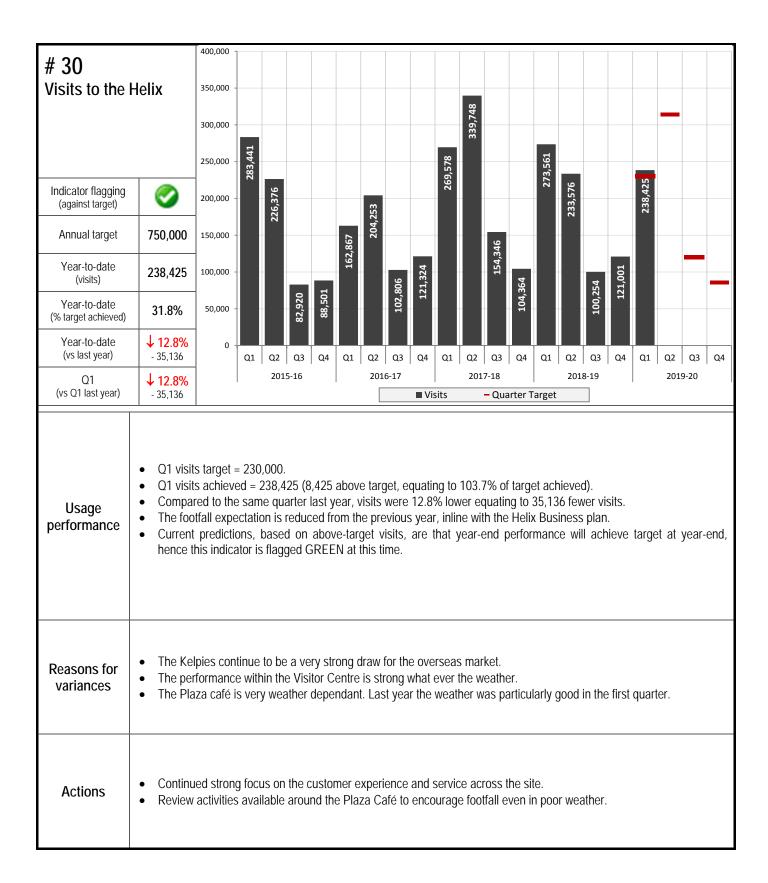
Actions

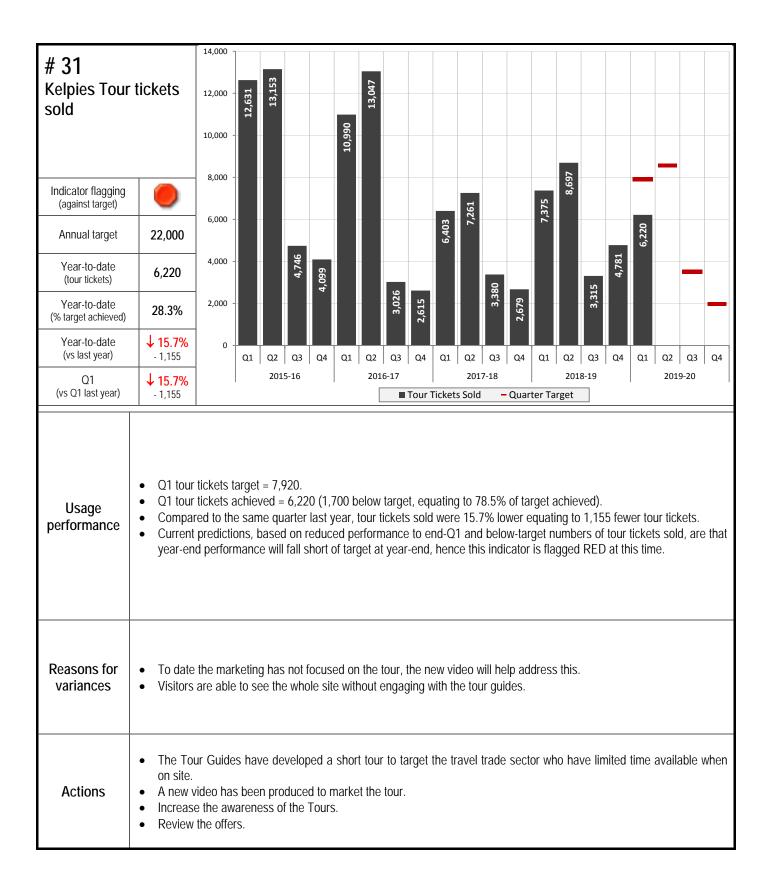
- As stated, there has been a slight delay in completing the set up of our Great Place project. We anticipate addressing some of the usages shortfall in the PI in Q1 performance in Q2 as Great place activity programme is rolled out.
- In Q2 we will be running our youth theatre summer schools at FTH. Our supporting activity for the Gladiators exhibition at Callendar House will continue and we are looking forward to the Archaeology Scotland 75th Year event in Callendar Park (the Trust is one of the event partners) linking as it does to the exhibition and Rediscovering the Antonine Wall project.
- The Trust's Big Roman Week also takes place in Q2 and the activity/talks programme for the event is currently being finalised
- Our review of this year's YMI will inform our target setting for 2020/21.

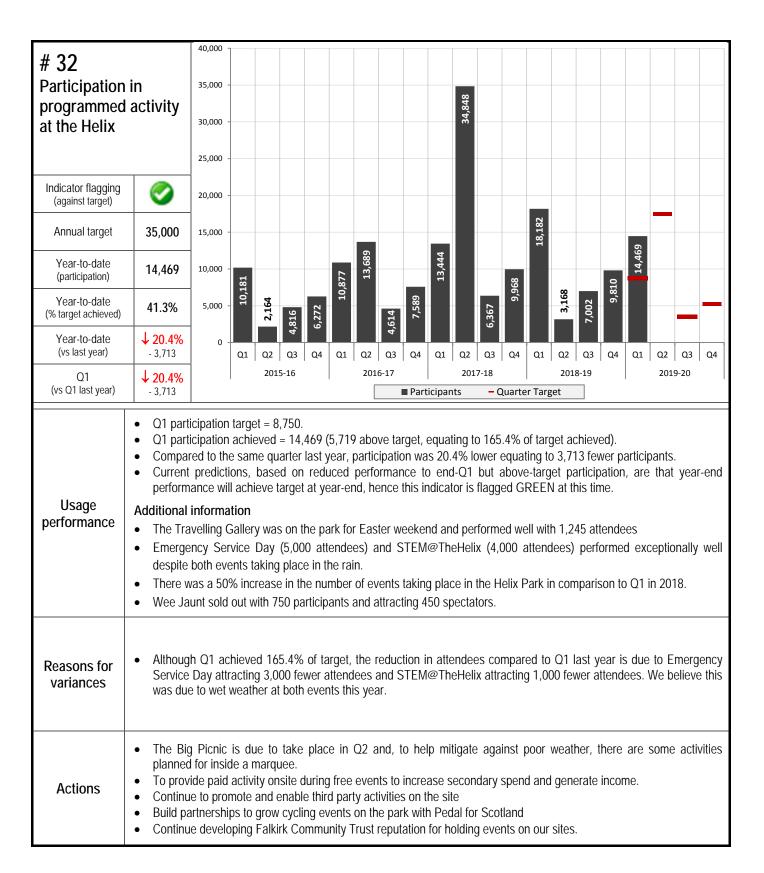












Falkirk Community Trust: Organisational Performance

- A strong, sustainable and valued organisation

ladiantas	2016/17 2017/18 total total	2018/19 total	2019/20					
Indicator			Q1	Q2	Q3	Q4	Year Total	
Sickness Absence - % days lost	3.42%	3.46%	4.46%	n/a				
Staff Turnover – cumulative	11.9% equates to 61 staff	11.4% equates to 56 staff	13.9% equates to 67 staff	n/a				
Number of Accidents involving staff and customers	352	367	466	118				
Number of complaints and formal enquiries received and dealt with	104	89	63	15				
Number of hits on Trust website	730,900	754,109	819,592	203,627				

Sickness Absence

Sickness absence figures and absence rates for Q1 19-20 were unavailable at time of this report and will be included in the next report.

Staff Turnover and Headcount

Staff turnover for Q1 19-20 was unavailable at time of this report and will be included in the next report.

The Trust's headcount at 31st March 2019 was 494 employees, working a total of 12,135 hours per week. This equates to 331 FTE (full-time equivalent) staff. The headcount is split between 182 full-time and 312 part-time staff, with 433 positions being permanent and the remaining 60 temporary positions.

Accidents Reported

A total of 118 accidents involving staff and customers were reported to the Trust's Health, Safety and Risk Management Group during Q1 19-20, an increase of 28 (+31.1%) compared to the same quarter last year. Of these accidents, 111 involved members of the public and customers, with 7 accidents involving staff.

Complaints Received

15 complaints and formal enquiries were received and dealt with during Q1 19-20 with 14 being dealt with at Frontline Resolution (Stage 1) and 1 requiring further investigation (Stage 2). This was 1 additional complaint received than the same period last year.

Website Performance

Trust website sessions during Q1 were 203,627, a 4.9% increase (+9,507) compared to the same period last year. Average session duration was 2m36s. These website visits were carried out by 107,500 unique public visitors, with 89,203 being new visitors to the website.

The Trust's new websites for the Hippodrome (www.hippodromecinema.co.uk) and the main Trust site (www.falkirkcommunitytrust.org) were launched in July 2019. It is anticipated the o new websites will drive further increased use of the Trust's website.